

Roadshow presentation September 2024

Agenda Valmet roadshow presentation

- 1 Valmet in brief
- 2 Investment highlights
- 3 Financial targets and acquisitions
- 4 Q2/2024 financials, guidance and short-term market outlook
- 5 Summary



Valmet in brief



Valmet's offering is unique and the widest in the market

Services

Board and tissue

- · Board, paper and tissue production lines
- Tissue converting
- Rebuilds
- Machine sections

Pulp

Wood and pulp handling

Process Technologies

Customer

Automation

- Fiber processing
- Recovery

Energy

- Heat and power generation
- Air emission control
- Pyrolysis solutions

Services

- · Spare parts and components
- Production consumables
- Maintenance and shutdown services
- · Process support and optimization
- Outsourcing services

Automation Systems

- Distributed Control Systems (DCS)
- Quality Management Systems (QMS)
- Analyzers and measurements
- Industrial Internet solutions

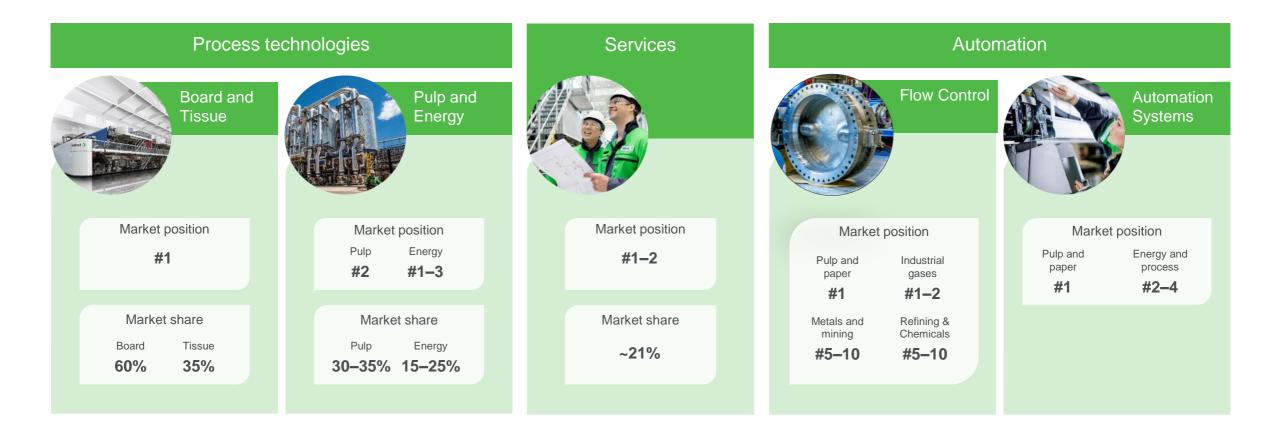
Flow Control

- Valves
- · Valve controllers
- Valve automation



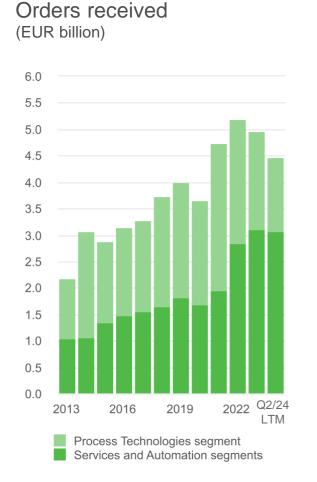


We have strong market positions

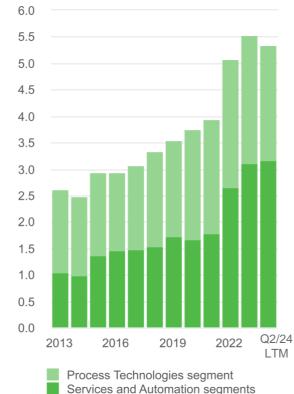




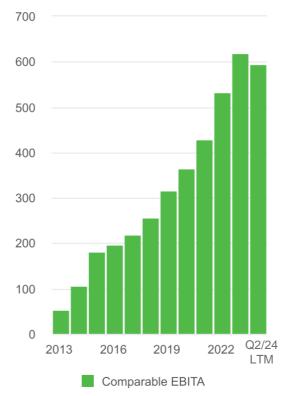
Valmet's development since 2013



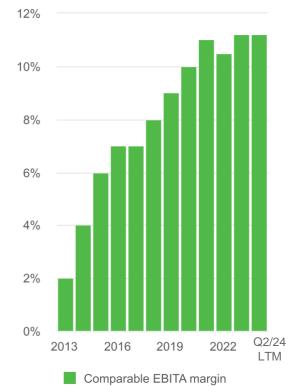




Comparable EBITA (EUR million)



Comparable EBITA margin (%)



2013 figures on carve-out basis.

2013–2020 figures have not been restated to reflect the new segment reporting structure which Valmet implemented as of January 1, 2022. LTM = Last twelve months



Valmet's key figures

Q2/2024 LTM

Orders received EUR 4,468 million

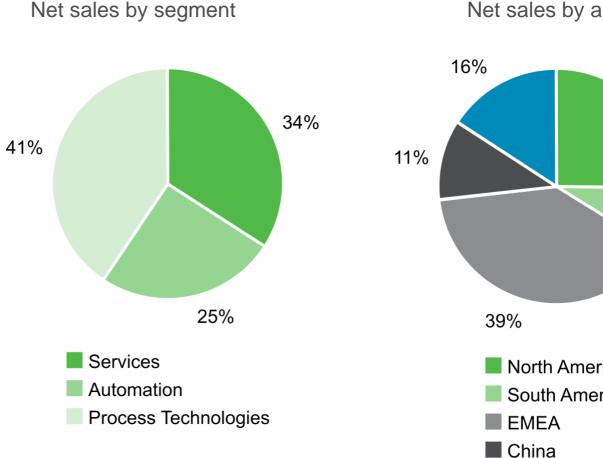
Net sales EUR 5,330 million

Comparable EBITA EUR 595 million

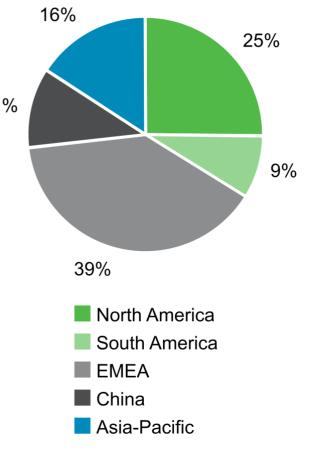
Comparable EBITA margin 11.2%

Order backlog EUR 3,828 million

Employees 19,434

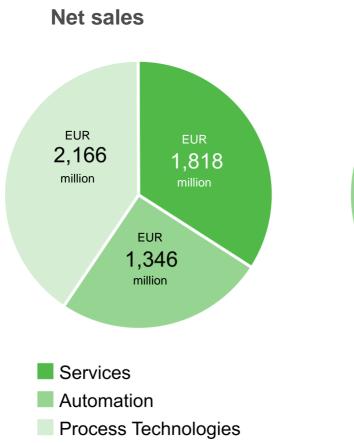


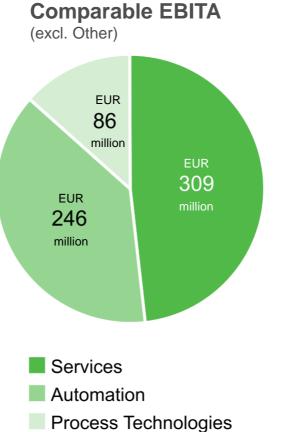
Net sales by area



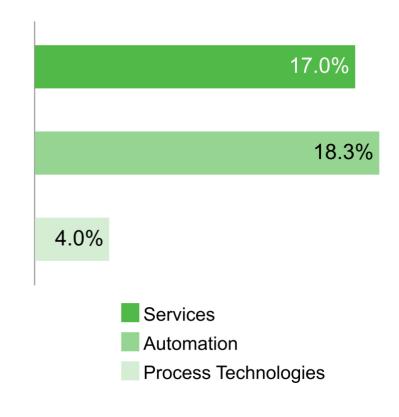


Valmet has three strong segments Q2/2024 LTM figures






Comparable EBITA margin (excl. Other)





Global presence creating a good platform for growth in Services and Automation





9

September 2024 © Valmet | Roadshow presentation



Mission statement refined to reflect the changes in our business portfolio and customer base

Mission

We create sustainable results by converting renewable resources and making industrial processes reliable and efficient

Strategy

Valmet develops and supplies competitive and reliable process technologies, services and automation to the pulp, paper and energy industries.

Our automation business covers a wide base of global process industries.

We are committed to moving our customers' performance forward with our unique offering and way to serve.

Continuous improvement and renewal

Must-Wins

- Customer excellence
- Leader in technology and innovation
- Excellence in processes
- Winning team

Business accelerators

Vision

To become the global champion in serving our customers and in moving the industries forward

Our Values



Customers We move our customers' performance forward



Renewal We promote new ideas to create the future







Megatrends

- Climate change and resource efficient world
- Digitalization and new technologies
- Urban, responsible and globally connected people



Valmet's R&D is aiming to address global megatrends

R&D focus areas


- Promotion of renewable materials
- Raw material, water and energy efficiency
- Emission reductions
- Circularity
- Productivity and environmental improvements with digitalization





protected inventions

	۰





Acknowledged leader in sustainability

360° approach to sustainability across value chain

Good sustainability ratings

- In Dow Jones Sustainability Index for the tenth consecutive year
- AAA rating in the MSCI ESG Ratings assessment 2023
- A rating in CDP's climate program ranking 2023





Valmet's Climate Program has progressed well

The target to enable carbon neutral production for pulp and paper industry customers achieved seven years ahead of schedule

Targets by 2030 for the entire value chain

SUPPLY CHAIN

- 20% CO₂ emission reduction¹

- First, 30 most relevant suppliers in terms of CO₂ emissions were engaged to the program
- Today already ~90 suppliers engaged
- All key and main suppliers of physical goods, around 150 suppliers, will be engaged by the end of 2024.

OWN OPERATIONS

- 80% CO₂ emission reduction¹

- Emissions from fuels, heating, and electricity in Valmet's offices and production units have decreased by 41 percent
- During 2023, all electricity in Finland and Sweden, representing 60 percent of Valmet's total consumption, was purchased as carbon neutral

USE PHASE OF VALMET'S TECHNOLOGIES

- 20%

Further reduced energy use of Valmet's current technologies

 Continuous R&D work to further enhance energy efficiency of existing technology offering 100%

Carbon neutral production process for pulp and paper industry customers

 We have reached this target seven years ahead of schedule



Investment highlights



Valmet's investment highlights

- Unique offering to support a growing market
- 2 Process Technologies segment benefiting from the growing demand for bio-based products and energy
- 3 EUR 3.1 billion recurring and steadily growing stable business
- 4 Services segment's demand driven by large and growing global installed base
- 5 Automation segment with high growth and profitability
- 6 Future growth possibilities from new sustainable innovations
- 7 Building Valmet on positive megatrends and strategy of renewal and continuous development



Unique offering to support a growing market

Unique offering

Competitive advantage from the widest offering in the market



Strong market drivers

Process Technologies

- E-commerce and global trade
- Renewable materials replacing plastic packaging
- Conversions from paper to board
- Energy transition and CO₂ neutral energy production
- Energy supply security
- Tightening air emissions legislation and stricter directives

Services

- Large and aging global installed base
- Customers' CO₂ reduction targets
- Energy and resource efficiency
- Productivity and end-product quality
- Digitalization, remote services and industrial internet

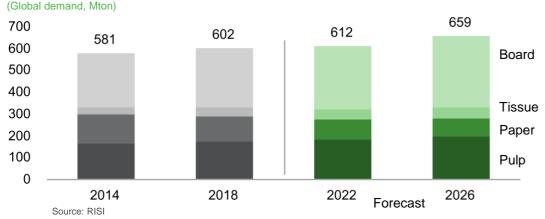
Automation

- Automation and digitalization are global megatrends
- Aging machines and installed automation systems
- Demand for raw material savings, process efficiencies and sustainability
- Customers' demands on safety, reliability and emissions

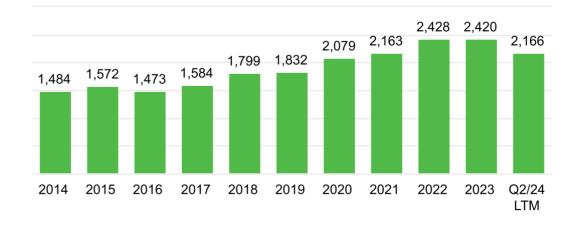


Process Technologies segment benefiting from the growing demand for bio-based products and energy

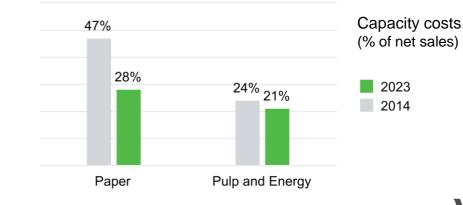
- New pulp and paper capacity is needed as demand for bio-. based products continues to grow
- Energy transition creates a growing market for Valmet's • energy offering
- Large old and inefficient installed base generates a . significant replacement market for Valmet
- Strong business model with large prepayments and low . capacity costs
- Comparable EBITA margin 4.0% (Q2/2024 LTM) ٠



Net sales (EUR million)



Valmet's operational efficiency has increased



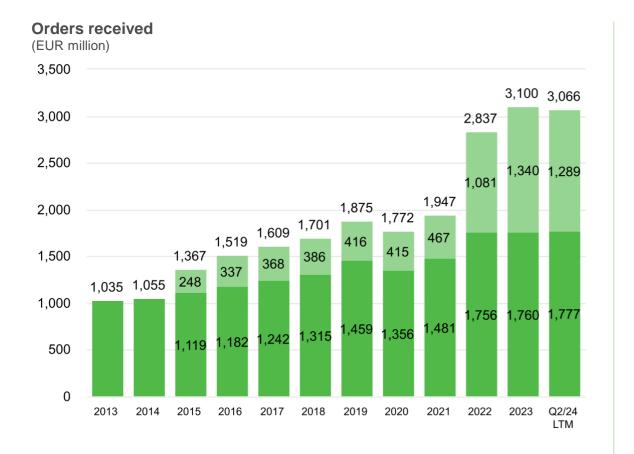




Demand for pulp and paper continues to grow

17 September 2024 © Valmet | Roadshow presentation

EUR 3.1 billion recurring and steadily growing stable business



- Valmet's stable business has grown steadily since 2014
- Future growth possibilities are supported by favorable megatrends
- Stable business provides resilience to business cycles and makes Valmet's order intake less cyclical

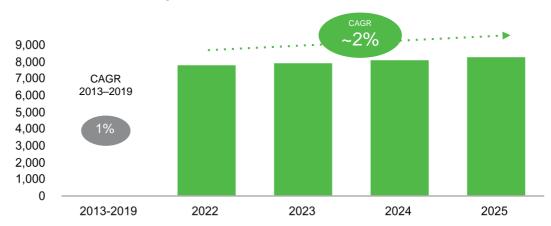
Figures in dark green for Valmet Services segment, light green for Valmet Automation segment. 2013-2020 figures have not been restated.



Services segment's demand driven by large and growing global installed base

- Valmet's Services is a growing and recurring business
- Demand driven by large and growing global installed base
- Roughly EUR 8 billion addressable market estimated to grow 2% annually
- Target to continue to grow over two times the market growth
- Competitive advantage from the widest offering in the market
- Strong presence in all market areas covering all key customer corporations
- Solid track record for growth
- Comparable EBITA margin 17.0% (Q2/2024 LTM)





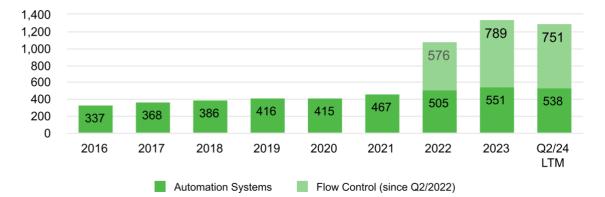
Service market development and estimate (EUR million)



Automation segment with high growth and profitability

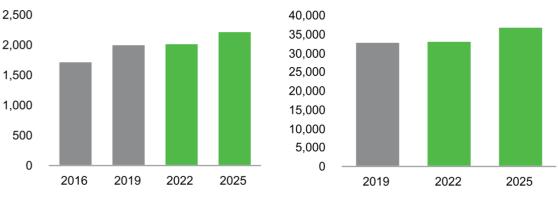
- Valmet's Automation is a growing and recurring business
- Large addressable target market estimated to grow ~3% annually
- Target to continue to grow over two times the market growth
- Sustainability, digitalization and targets for operational efficiency drive the market for Automation Systems
- Flow control market for critical valves and valve automation has barriers of entry enabling solid profitability for leading players
- Opportunities to grow outside the core pulp and paper industry organically and through M&A
- Comparable EBITA margin 18.3% (Q2/2024 LTM)

Orders received (EUR million)









Source: ARC 2021-2026 material

Source: Frost & Sullivan



Future growth possibilities from new sustainable innovations



Textile fibres

- Technology to produce viscose pulp from recycled clothes and other textiles
- Technology for cellulose based textile fiber production



- Next generation of molded fiber
- More efficient production process compared to current solutions
- Produces ready-made 3D packages directly from wet pulp
- High-quality end product could replace plastics in various packaging solutions



- Lignin usage to replace fossil-based carbon in batteries
- Pyrolysis for biochemicals and biofuels production to replace fossil-based fuels



- Solid position to grow in green hydrogen in Flow Control
- Renewal of Automation Systems platform creates opportunities for further growth
- Growth opportunities in energy and process industries in Automation



Building Valmet on positive megatrends and strategy of renewal and continuous development

Demand for bio-based products and energy continues to grow	New growth opportunities	Steadily growing stable business	Strategy
 The large pulp and paper market is growing and supported by favorable megatrends and sustainability Energy transition creates a growing market for Valmet's energy offering Valmet has strong market positions and opportunities to increase market share 	 Future growth possibilities from new sustainable innovations Growth opportunities in energy and process industries in Automation 	 EUR 3.1 billion stable business with high margin Stable business has high margins and resilience to market cycles Large and aging installed base generates a significant market 	 Strong track record of successful acquisitions and possibility to continue to invest in selected acquisitions Strategy based on building the future systematically with renewal and continuous improvement



Financial targets and acquisitions



Financial targets

Growth

Net sales for Services and Automation segments to grow over two times the market growth

Net sales for Process Technologies segment to exceed market growth Profitability

Comparable EBITA: 12–14%

ROCE

Comparable return on capital employed (ROCE) before taxes¹ at least 15%

Dividend policy

Dividend payout at least 50% of net profit

1: Comparable ROCE before taxes = (profit before taxes + interests and other financial expenses +/- items affecting comparability) / (balance sheet total - non-interest-bearing liabilities (average for the period))



Concrete actions to reach Comparable EBITA target of 12–14% through must-wins

Customer

- Grow stable business over two times the market growth
- Maintain and improve market share in Process Technologies
- Improve price and sales management

Technology

- Leverage strong R&D for new product innovations
- Continue to bring advanced technology to the market
- Improve product cost competitiveness

Processes

- Ensure good project operations to reach a positive margin deviation in projects
- Improve supply chain operations to harvest cost savings
- Manage quality throughout the supply chain to minimize quality costs

People

- Increase procurement, production and engineering capabilities in costcompetitive countries
- Utilize global training portfolio to strengthen Must-Win execution

Targeting to increase Comparable EBITA margin in all three segments

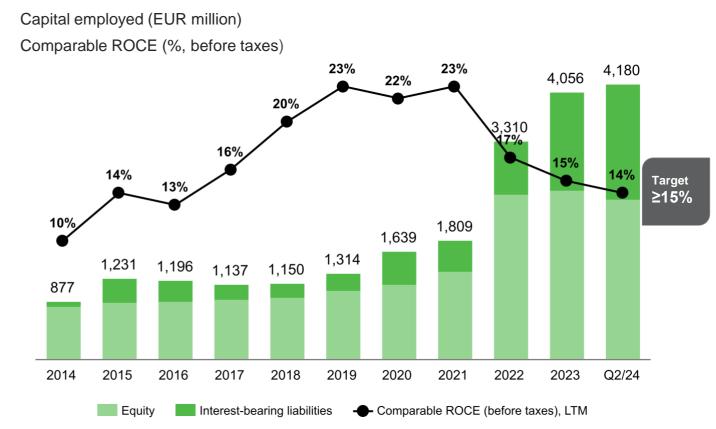


Improvement in Comparable EBITA is the biggest driver for ROCE

Main drivers for ROCE:

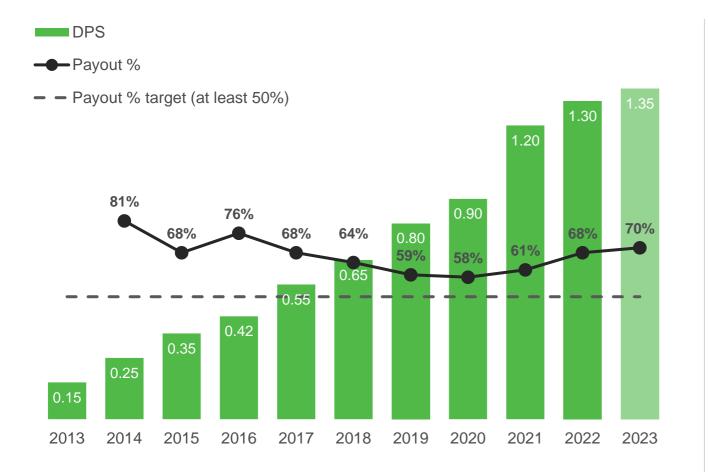
- Improvement in Comparable EBITA is the biggest driver for ROCE
- Capital employed increased in 2022 due to the Neles merger

Track record





Valmet has paid attractive dividend



- Payout target at least 50% of net profit
- Target has been exceeded every year
- Constant dividend growth

Total payout (EUR) in dividends since 2013



1.2bn

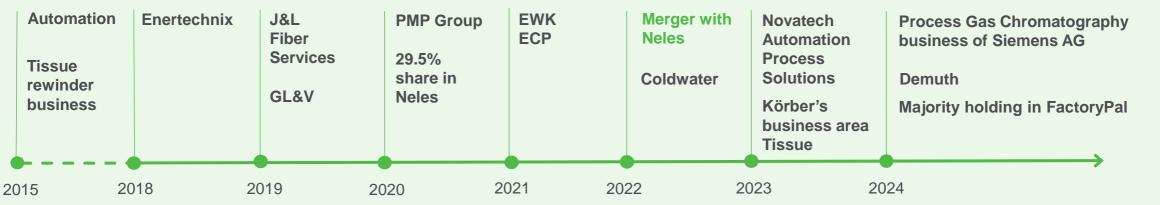
Opportunities to strengthen Services, Automation and Process Technologies segments through acquisitions

Strong track record of successful acquisitions

- 14 acquisitions made since becoming an independent company in 2014
- Total investment in acquisitions and in the merger with Neles about EUR 2.5 billion

Acquisition strategy

- Opportunities to strengthen Services, Automation and Process Technologies segments
- Selective acquisitions with a clear industrial logic and synergies
- Targeting to support Valmet in reaching financial targets
- Approximately 50 cases evaluated annually



Valmet 🔷

28

Track record of successful acquisitions

Q2/2024 financials, guidance and shortterm market outlook



Key figures

EUR million	Q2/2024	Q2/2023	Change	Q1–Q2/2024	Q1–Q2/2023	Change
Orders received	1,283	1,268	1%	2,333	2,821	-17%
Order backlog ¹	3,828	4,414	-13%	3,828	4,414	-13%
Net sales	1,324	1,417	-7%	2,536	2,738	-7%
Comparable EBITA	141	153	-8%	262	286	-9%
% of net sales	10.6%	10.8%	-0.2 pp	10.3%	10.5%	-0.1 pp
EBITA	132	155	-15%	245	286	-14%
Operating profit (EBIT)	103	136	-24%	189	232	-18%
% of net sales	7.8%	9.6%	-1.8 pp	7.5%	8.5%	-1.0 pp
Adjusted earnings per share, EUR ²	0.43	0.60	-28%	0.84	1.11	-24%
Earnings per share, EUR	0.31	0.54	-42%	0.62	0.92	-33%
Comparable ROCE, LTM ³				14%	15%	- 2 pp
Cash flow provided by operating activities	128	-37		267	172	55%
Net debt to EBITDA ⁴ ratio				1.63	0.77	
Gearing ¹				45%	23%	22 рр

Items affecting comparability: EUR -9 million in Q2/2024 (EUR 2 million in Q2/2023) and EUR -16 million in Q1–Q2/2024 (EUR 0 million in Q1–Q2/2023).

1. At end of period

2. Adjusted earnings per share excludes the impact of fair value adjustments arising from business combinations, net of tax

3. Comparable return on capital employed (ROCE) before taxes, LTM (last twelve months)

4. Last twelve months (LTM) EBITDA

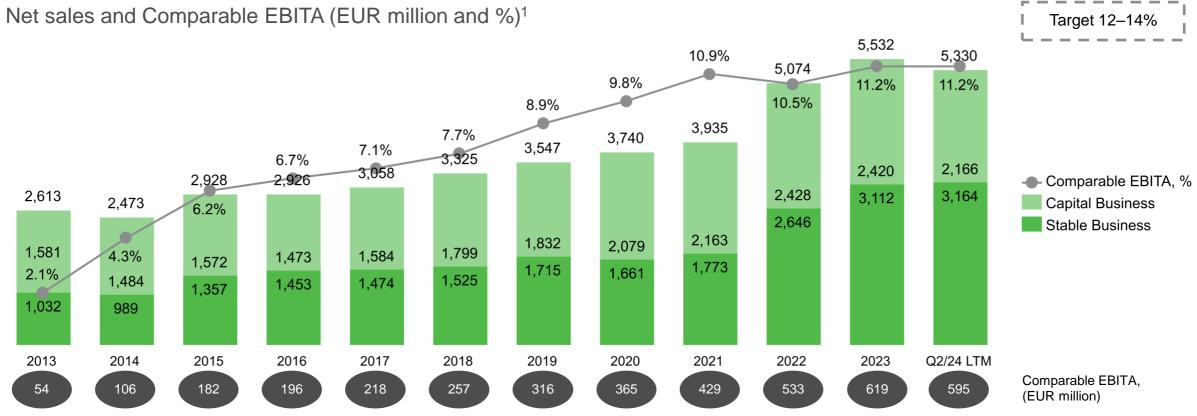


Segment key figures

Orders received, EUR million	Q2/2024	Q2/2023	Change	Q1–Q2/2024	Q1–Q2/2023	Change
Services	497	430	15%	1,024	1,007	2%
Automation	352	340	4%	681	732	-7%
Process Technologies	434	497	-13%	628	1,082	-42%
Total	1,283	1,268	1%	2,333	2,821	-17%
Net sales, EUR million	Q2/2024	Q2/2023	Change	Q1–Q2/2024	Q1–Q2/2023	Change
Services	473	457	4%	880	846	4%
Automation	351	338	4%	659	642	3%
Process Technologies	500	623	-20%	997	1,251	-20%
Total	1,324	1,417	-7%	2,536	2,738	-7%
Comparable EBITA, EUR million	Q2/2024	Q2/2023	Change	Q1–Q2/2024	Q1–Q2/2023	Change
Services	80	80	0%	140	142	-2%
Automation	58	61	-5%	109	110	-1%
Process Technologies	15	30	-50 %	36	59	-40%
Other	-12	-17	-26%	-23	-26	-11%
Total	141	153	-8%	262	286	-9%
Comparable EBITA margin, % of net sales	Q2/2024	Q2/2023	Change	Q1–Q2/2024	Q1–Q2/2023	Change
Services	16.9%	17.5%	-0.6 pp	15.9%	16.8%	-1.0 pp
Automation	16.5%	17.9%	-1.5 pp	16.5%	17.2%	-0.7 pp
Process Technologies	3.0%	4.8%	-1.8 pp	3.6%	4.7%	-1.2 pp
Total	10.6 %	10.8%	-0.2 pp	10.3 %	10.5 %	-0.1 pp



Comparable EBITA margin development

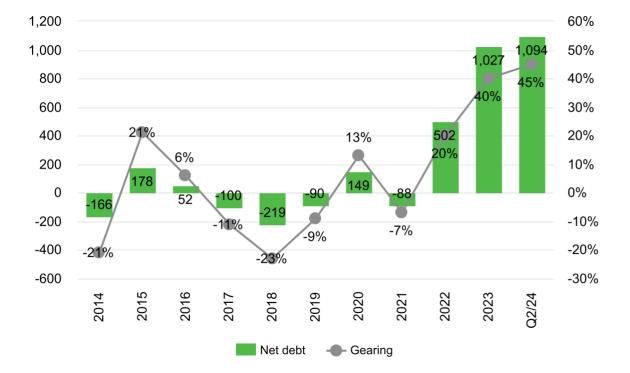


1. Valmet implemented IFRS 15 - Revenue from Contracts with Customers as of January 1, 2018 by applying full retrospective method. 2014–2020 figures have not been restated to reflect Valmet's current reporting structure. Thus, figures presented are not fully comparable.

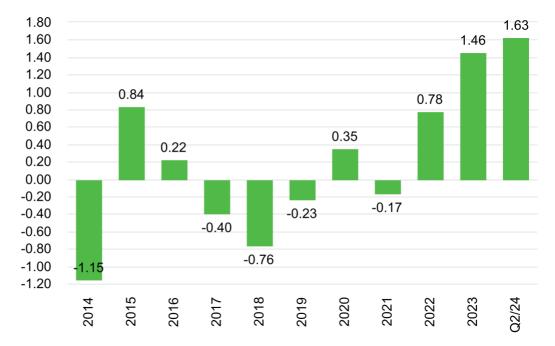


Strong balance sheet enabling solid operations, dividends and growth also through acquisitions

Net debt (EUR million) and gearing (%)



Net debt to EBITDA* ratio



Valmet implemented IFRS 16 – Leases as of January 1, 2019 by applying the simplified transition method and therefore 2018 figures are not restated. *Last twelve months (LTM) EBITDA



Guidance and short-term market outlook

Guidance for 2024 (Published on June 13, 2024)

Guidance

Valmet estimates that net sales in 2024 will remain at the previous year's level in comparison with 2023 (EUR 5,532 million) and Comparable EBITA in 2024 will increase in comparison with 2023 (EUR 619 million).

Short-term market outlook

		Q3/2023	Q4/2023	Q1/2024	Q2/2024
Services		Good / Satisfactory	Good / Satisfactory	Good	Good
Automation	Flow Control	Good	Good	Good	Good
	Automation Systems	Good	Good	Good	Good
Pulp and Energy	Pulp	Satisfactory	Satisfactory	Weak	Satisfactory
	Energy	Good	Good	Good	Satisfactory
Paper	Board and Paper	Satisfactory	Satisfactory	Weak / Satisfactory	Satisfactory
	Tissue	Satisfactory	Satisfactory	Satisfactory	Satisfactory

The short-term market outlook is based on customer activity (50%) and Valmet's capacity utilization (50%) and is given for the next six months following the reported quarter. The scale is 'weak-satisfactory-good'.



Summary



Valmet's investment highlights

- Unique offering to support a growing market
- 2 Process Technologies segment benefiting from the growing demand for bio-based products and energy
- 3 EUR 3.1 billion recurring and steadily growing stable business
- 4 Services segment's demand driven by large and growing global installed base
- 5 Automation segment with high growth and profitability
- 6 Future growth possibilities from new sustainable innovations
- 7 Building Valmet on positive megatrends and strategy of renewal and continuous development



Important notice

It should be noted that certain statements herein which are not historical facts, including, without limitation, those regarding expectations for general economic development and the market situation, expectations for growth, profitability and investment willingness, expectations for company development, growth and profitability and the realization of synergy benefits and cost savings, and statements preceded by "anticipates", "believes", "estimates", "expects", "foresees" or similar expressions, are forward-looking statements. Since these statements are based on current decisions and plans, estimates and projections, they involve risks and uncertainties which may cause the actual results to materially differ from the results currently expressed. Such factors include, but are not limited to:

1) general economic conditions, including fluctuations in exchange rates and interest levels which influence the operating environment and profitability of customers of the company or economic growth in the company's principal geographic markets.

2) industry conditions, intensity of competition situation, especially potential introduction of significant technological solutions developed by competitors, financial condition of the customers and the competitors of the company,

3) the company's own operating factors, such as the success of production, product development and project management and the efficiencies therein including continuous development and improvement

4) the success of pending and future acquisitions and restructuring.





Appendix

Financials

- 2 Growth and profitability improvement
- 3 Shareholders and share price development
- 4 Offering
- 5 Management and remuneration



Appendix Financials



Quarterly Comparable EBITA margin development

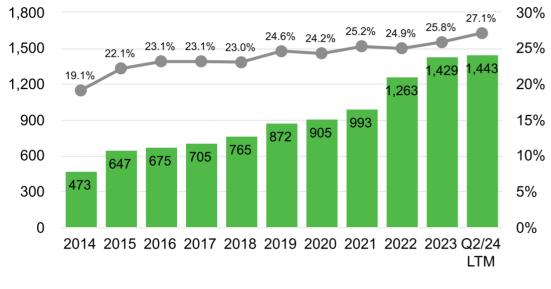
Net sales and Comparable EBITA (EUR million and %)





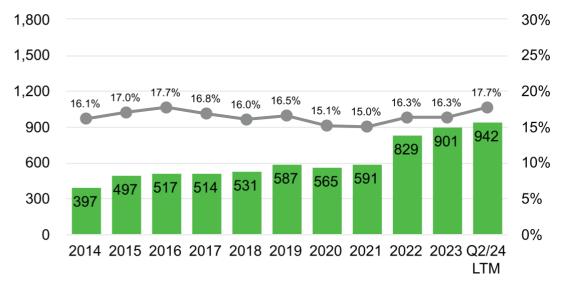
Comparable gross profit and SG&A expenses development

Comparable gross profit (EUR million and % of net sales)



EUR million (LHS) 🛛 🛖 % of net sales (RHS)



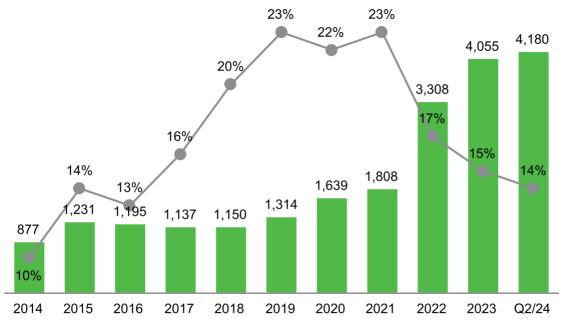


- Comparable gross profit was 27.8% of net sales in Q2/2024 (26.0% in Q2/2023)
 - Stable business represented 62% of net sales (56% in Q2/2023)
- Comparable SG&A expenses were EUR 27 million higher in Q2/2024 compared with Q2/2023
 - Comparable SG&A expenses of the acquired Tissue Converting and Analyzer Products and Integration amounted to EUR 26 million in Q2/2024
 - Comparable SG&A expenses were 19.2% of net sales in Q2/2024 (16.1% in Q2/2023)

Valm

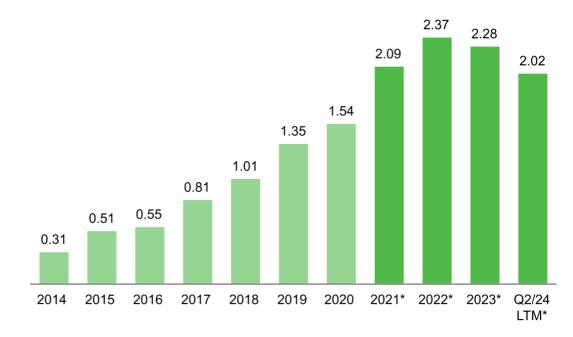
Capital employed, Comparable ROCE and EPS

Capital employed (EUR million) and Comparable return on capital employed (ROCE), before taxes (%)



Capital employed --- Comparable ROCE (before taxes), LTM

 The acquisitions of Analyzer Products and Integration in 2024 and Tissue Converting in 2023 and the integration of Flow Control into Valmet in 2022 have increased capital employed Earnings per share (EPS) and Adjusted EPS, EUR



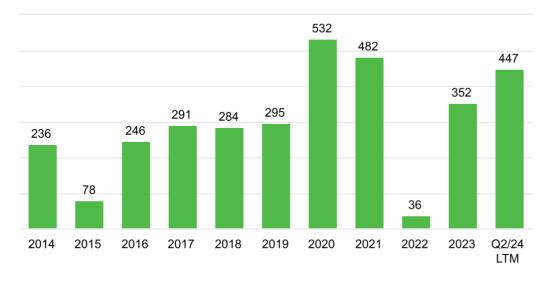
• Q2/2024 LTM Adjusted EPS decreased compared with 2023 mainly due to lower EBITA and higher net financial expenses

Valmet implemented IFRS 16 – Leases as of January 1, 2019 by applying the simplified transition method, and IFRS 15 – Revenue from Contracts with Customers as of January 1, 2018 by applying full retrospective method. Thus, figures presented are not fully comparable. LTM = Last twelve months.

*Adjusted EPS. Adjusted earnings per share is an alternative performance measure that excludes the impact of fair value adjustments arising from business combinations, net of tax.

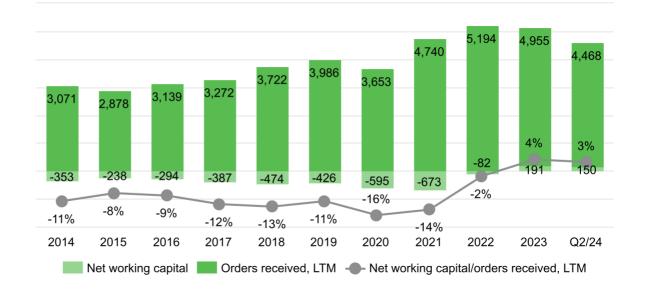


Cash flow provided by operating activities and net working capital



Cash flow provided by operating activities (EUR million)

Net working capital¹ and orders received (EUR million)



- Cash flow provided by operating activities amounted to EUR 128 million in Q2/2024
- CAPEX² amounted to EUR 28 million in Q2/2024
- Net working capital¹ amounted to EUR 150 million, which equals 3% of last 12 months orders received
 - Compared to year 2021, Valmet's net working capital has increased mainly in capital business and due to integration of Flow Control and Tissue Converting into Valmet
 - Today, Valmet's business mix contains more stable business, which typically ties up more net working capital than capital business
- Change in net working capital³ EUR 28 million in Q2/2024



Valmet implemented IFRS 16 - Leases as of January 1, 2019 by applying the simplified transition method and therefore 2018 figures are not restated.

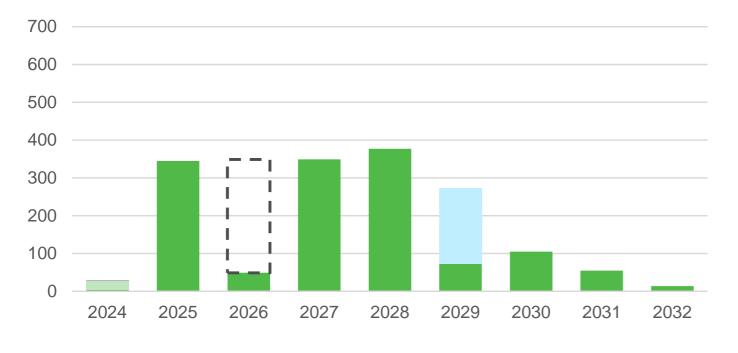
^{1.} Net working capital excluding EUR 123 million non-cash net working capital impact from dividend liability.

^{2.} Excluding business combinations and right-of-use assets.

^{3.} Change in net working capital in the consolidated statement of cash flows.

Debt maturity structure

As at June 31, 2024, EUR million (excluding lease liabilities)

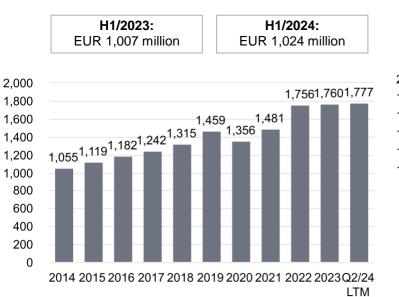


Loans from Financial Institutions
 Other current financial liabilities
 Revolving Credit Facility (Unused)

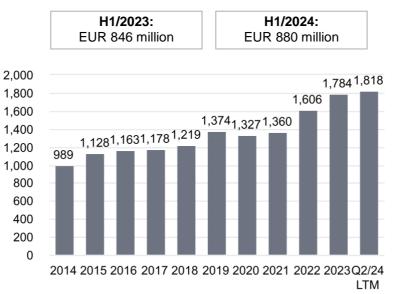
BondsCommercial Papers

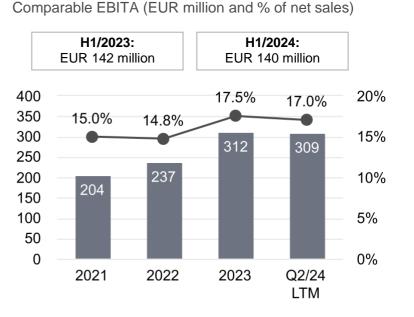


Services: Orders received remained at the previous year's record-high level at EUR 1.0 billion in H1/2024



Orders received (EUR million)





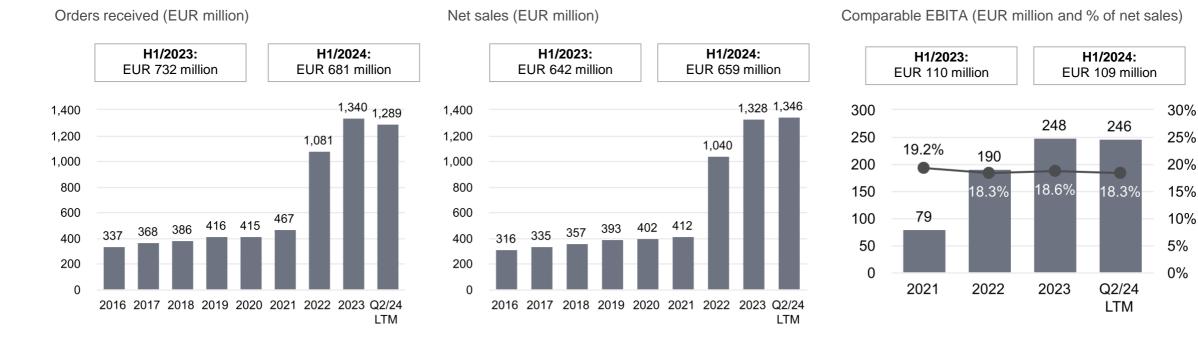
- Orders received remained at the previous year's level compared with H1/2023
 - Orders received were record high in H1/2023 and included a large single order
 - Orders received increased in North America and China, remained at the previous year's level in EMEA and Asia-Pacific and decreased in South America

Net sales (EUR million)

- Excluding Tissue Converting, orders received remained at the previous year's level in Fabrics, Rolls and Board,
 Paper and Tissue Solutions and decreased in Pulp and Energy Solutions and Performance Parts
- Net sales remained at the previous year's level compared with H1/2023
- Comparable EBITA remained at the previous year's level compared with H1/2023



Automation: Orders received decreased to EUR 681 million in H1/2024



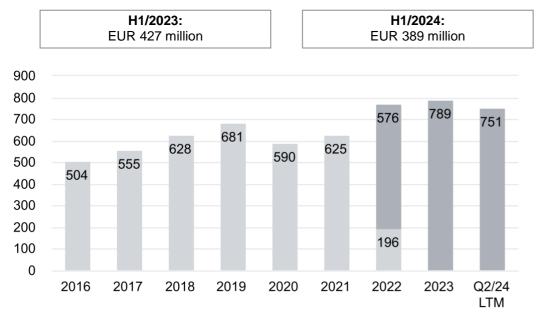
- Orders received decreased compared with H1/2023
- Net sales remained at the previous year's level compared with H1/2023
- Comparable EBITA remained at the previous year's level compared with H1/2023

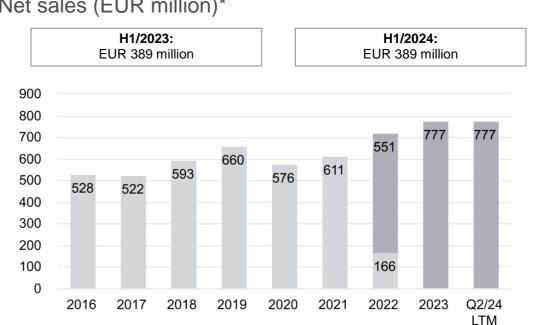


2016-2020 figures have not been restated and include internal orders received and net sales. Automation segment includes Automation Systems and starting from Q2/2022 also Flow Control LTM = Last twelve months

Flow Control business line: Orders received decreased to EUR 389 million in H1/2024

Orders received (EUR million)*






Net sales (EUR million)*

- Orders received decreased to EUR 389 million in H1/2024
 - Orders received increased in Asia-Pacific, remained at the previous year's level in North America and decreased in South America, China and EMEA
 - Orders received remained at the previous year's level in MRO (Maintenance and Repair Operations) & Services and decreased in Projects and Valve controls & Actuators
- Net sales remained at the previous year's level at EUR 389 million in H1/2024

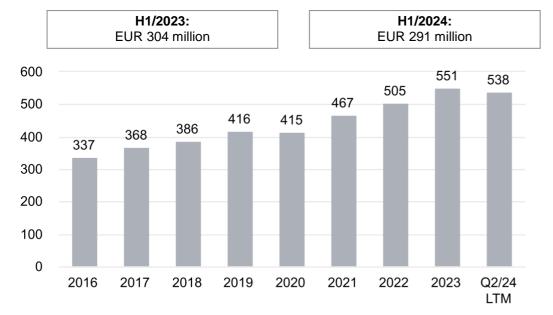
* 2016–2017 financials based on carve-out numbers; 2018–2019 financials based on Metso's "Continuing operations" as in 2019 annual report; Q1/2020–Q1/2022 financials as reported in Neles' Q1/2022 interim review.

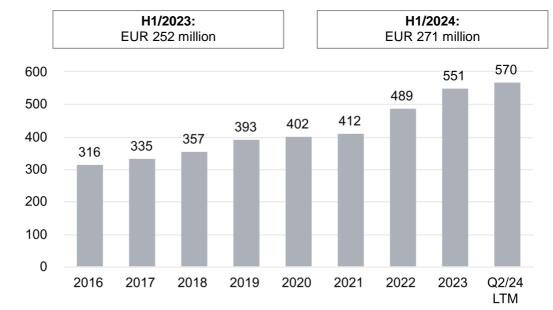




Automation Systems business line: Orders received remained at the previous year's level at EUR 291 million in H1/2024

Orders received (EUR million)





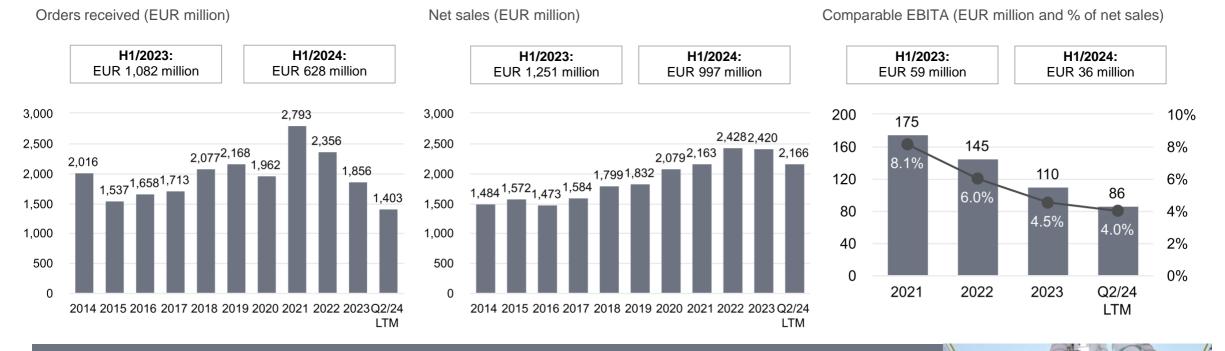
Net sales (EUR million)

- Orders received remained at the previous year's level compared with H1/2023
 - Orders received increased in automation services and decreased in capital
 - Orders received increased in Energy and Process and decreased in Pulp and Paper
- Net sales increased compared with H1/2023
- The acquisition of Analyzer Products and Integration was completed on April 2, 2024



Valm

Process Technologies: Orders received increased from Q1/2024 and amounted to EUR 434 million in Q2/2024



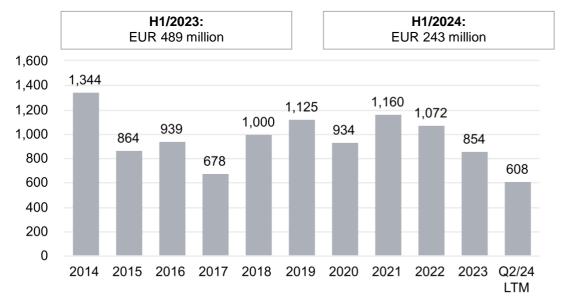
- Orders received increased from EUR 195 million in Q1/2024 to EUR 434 million in Q2/2024
- Net sales remained at the previous quarter's level in Q2/2024
- Comparable EBITA amounted to EUR 15 million in Q2/2024

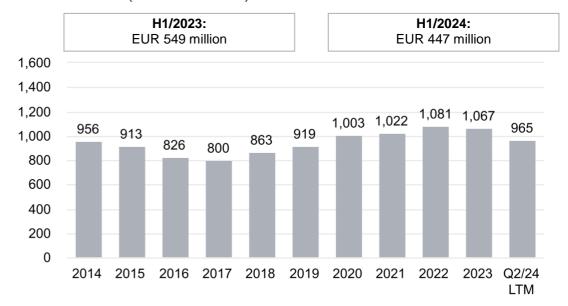




Pulp and Energy business line: Orders received increased from Q1/2024 and amounted to EUR 187 million in Q2/2024

Orders received (EUR million)





Net sales (EUR million)

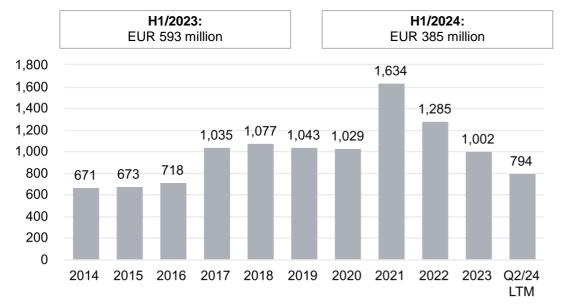
- Orders received increased from EUR 57 million in Q1/2024 to EUR 187 million in Q2/2024
- Net sales remained at the previous quarter's level in Q2/2024

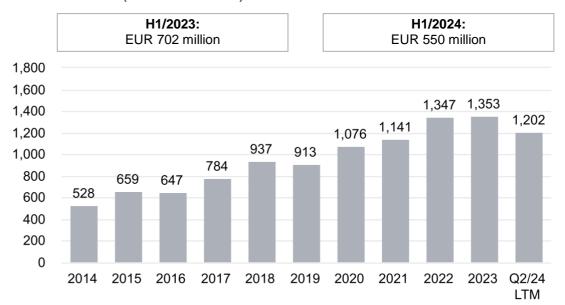




Paper business line: Orders received increased from Q1/2024 and amounted to EUR 247 million in Q2/2024

Orders received (EUR million)





Net sales (EUR million)

- Orders received increased from EUR 138 million in Q1/2024 to EUR 247 million in Q2/2024
- The integration of Tissue Converting business is proceeding well, with the first synergy orders realized during H1/2024
- Net sales remained at the same level as in Q1/2024
- The fire at Rautpohja factory site in Finland in 2022 impacted Paper business line's operations during H1/2024

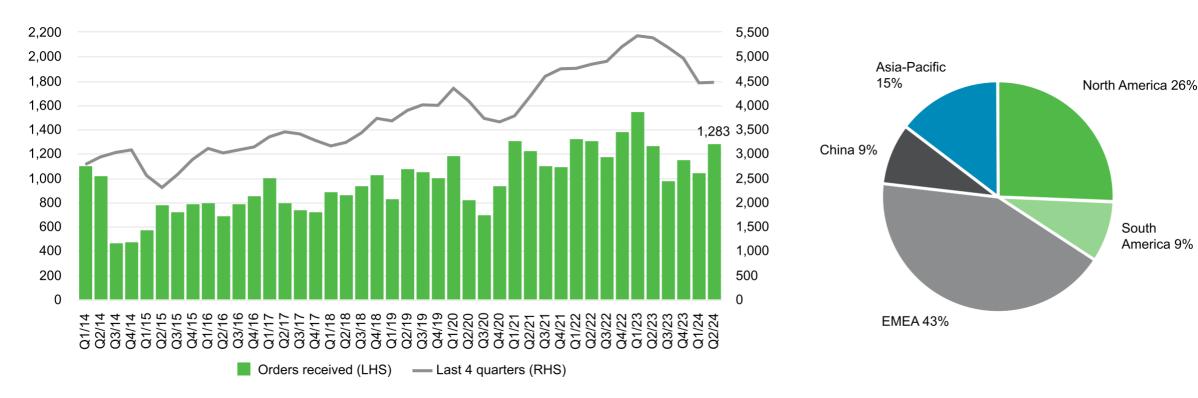


Valmet

Orders received remained at the previous year's level and amounted close to EUR 1.3 billion in Q2/2024

Orders received (EUR million)

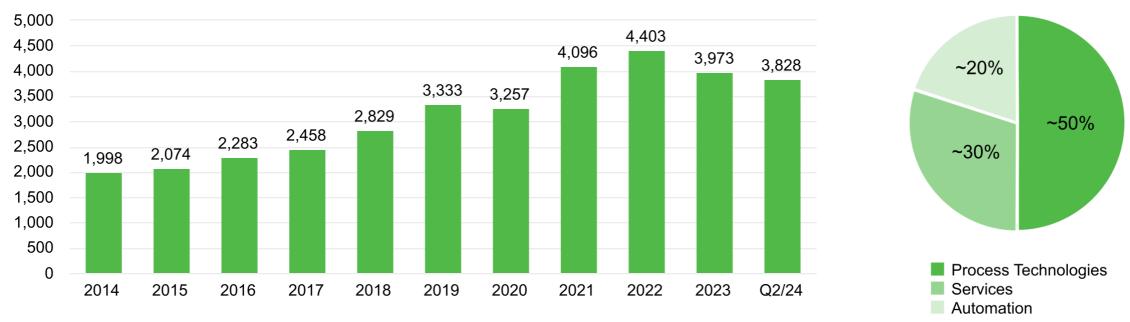
Orders received in H1/2024 by area



- Orders received remained at the previous year's level in EMEA and decreased in China, South America, Asia-Pacific and North America in H1/2024 compared with H1/2023
 - South America, China and Asia-Pacific together accounted for 32% of orders received



Order backlog EUR 3.8 billion at the end of Q2/2024



Order backlog (EUR million)

Structure of order backlog by segment

- Order backlog was EUR 145 million lower than at the end of 2023
- Approximately 60% of the order backlog is currently expected to be realized as net sales during 2024 (at the end of Q2/2023, ~50% during 2023)
 - Approximately an additional EUR 70 million is expected to be realized as net sales in H2 compared with 2023
- Valmet's delivery times have decreased and returned close to pre-covid levels
- Approximately 50% of the order backlog relates to stable business (~40% at the end of Q2/2023)



Announced orders booked in H2/2024

Booked quarter	Date	Description	Business line	Country	Value
Q3	Aug 13	A recovery boiler and an ash crystallization plant for a mill modernization project to Klabin	Pulp and Energy	Brazil	Not disclosed, typically above EUR 100 million



Announced orders booked in H1/2024

Booked quarter	Date	Description	Business line	Country	Value
Q1	Mar 19	Advantage DCT 200 tissue production line to Crown Paper Mill	Paper	Saudi Arabia	Not disclosed
Q1	Apr 16	Boiler rebuild to E.ON's power station	Pulp and Energy	United Kingdom	Not disclosed
Q1	May 2	Fiberline upgrade to the Lecta Zaragoza mill in Spain	Pulp and Energy	Spain	Not disclosed
Q1	May 29	Multiple agreements with Papierfabrik Palm	Services	Germany	Not disclosed
Q1	June 19	Converting lines to Metsä Tissue	Paper	Sweden	Not disclosed
Q2	June 10	A pellet-fired heating plant to Göteborg Energi AB	Pulp and Energy	Sweden	Not disclosed
Q2	June 25	A tissue machine to Andhra Paper	Paper	India	Not disclosed
Q2	June 26	A papermaking line and a paper machine rebuild to a customer in	Paper	Asia-Pacific	Not disclosed, but the papermaking line is typically worth between EUR 90 million and
Q2	July 9	Asia-Pacific Advantage DCT 200 tissue production line to Velvet CARE Paper Mill	Paper	Poland	EUR 120 million, and the rebuild between EUR 20 million and EUR 40 million. Not disclosed

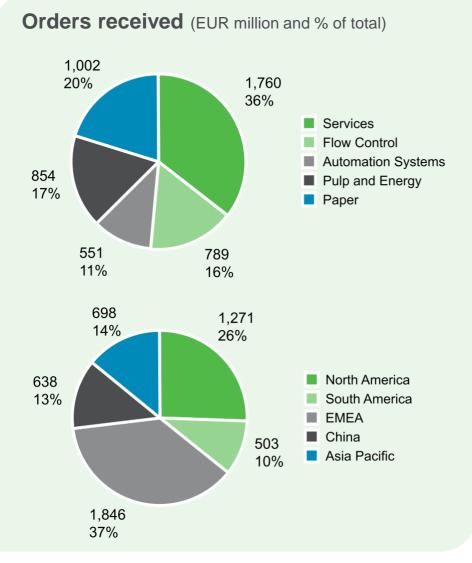


Announced orders booked in H2/2023

Booked quarter	Date	Description	Business line	Country	Value
Q3	Oct 2	An Advantage DCT 200 tissue production line to Sofidel	Paper	USA	Not disclosed.
Q3	Oct 25	Multiple technologies to Liansheng Pulp & Paper	Paper, Pulp and Energy	China	Not disclosed
Q4	Oct 10	A biomass power plant to Göteborg Energi	Pulp and Energy	Sweden	Not disclosed.
Q4	Jan 11	Key technology for Shandong Jin Tian He Paper's board machine	Paper	China	Not disclosed, but such an order is typically worth of EUR 20 million to EUR 30 million
Q4 & Q1/24	Jan 30	A tissue paper making line, tissue converting equipment and a biomass boiler to Suzano Paper e Celulose in Brazil	Paper, Pulp and Energy	Brazil	Not disclosed, but such an order is typically worth around EUR 100 million
Q4	Feb 13	Electrostatic precipitators to Nordic Paper's Bäckhammar mill in Sweden	Pulp and Energy	Sweden	Not disclosed
Q4	Feb 21	Valmet to add biomass co-firing to a coal-fired circulating fluidized bed boiler for PT. Cikarang Listrindo in Indonesia	Pulp and Energy	Indonesia	Not disclosed



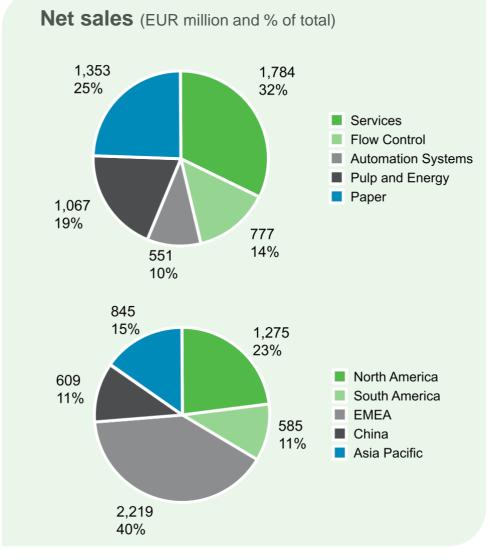
Orders received and net sales split in 2023



© Valmet | Roadshow presentation

58

September 2024





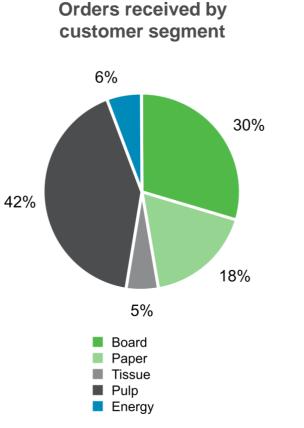
Services segment in 2023

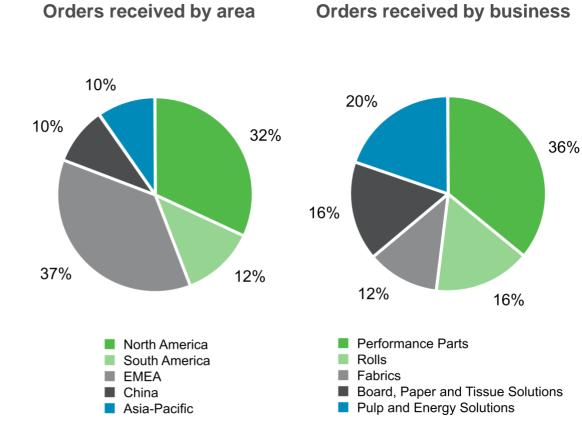
Orders received EUR 1,760 million

Net sales EUR 1,784 million

Employees 6,493

Market position #1–2 Services







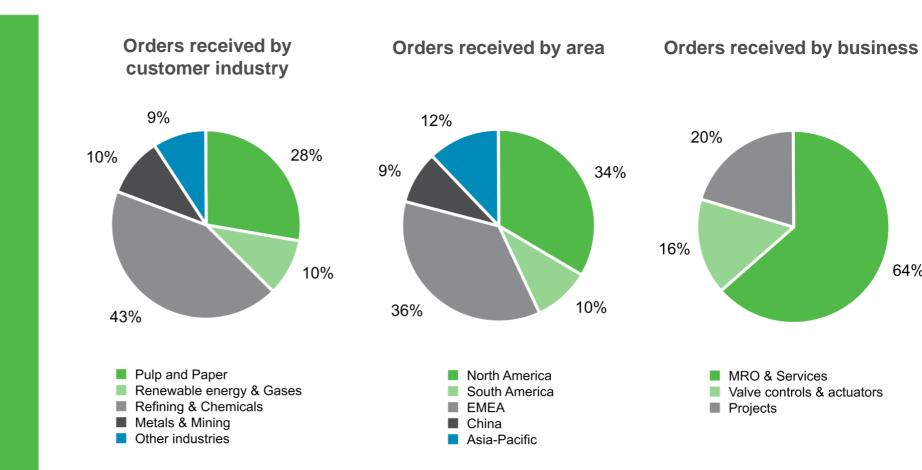
Flow Control business line in 2023

Orders received EUR 789 million

Net sales EUR 777 million

Employees 2,841

Market position #1 Pulp and Paper **#1–2** Industrial Gases Top 10 Refining and Chemicals





64%

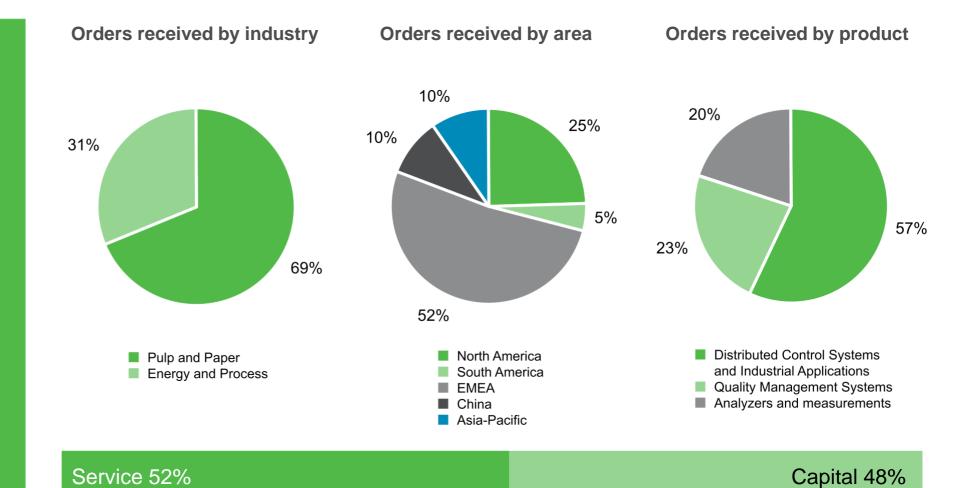
Automation Systems business line in 2023

Orders received EUR 551 million

Net sales EUR 551 million

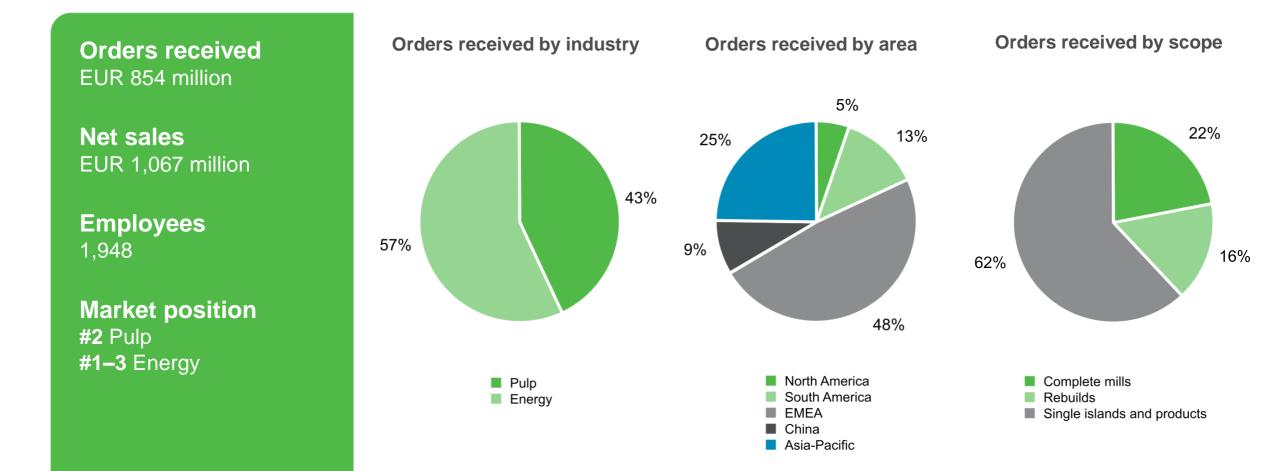
Employees 2,330

Market position #1–3 Pulp and Paper #2–4 Energy and Process



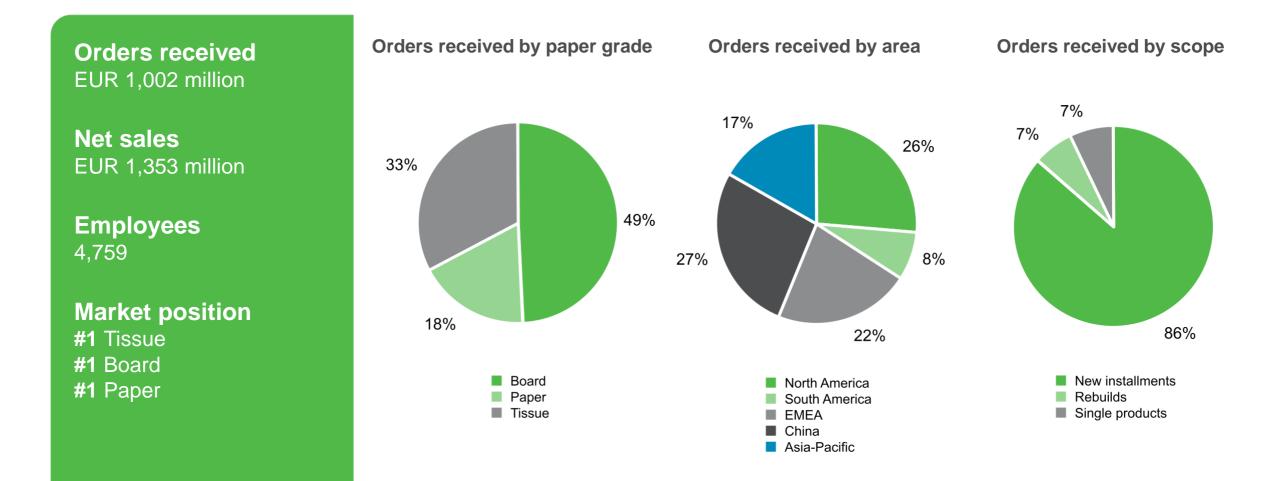
Valmet

Pulp and Energy business line in 2023



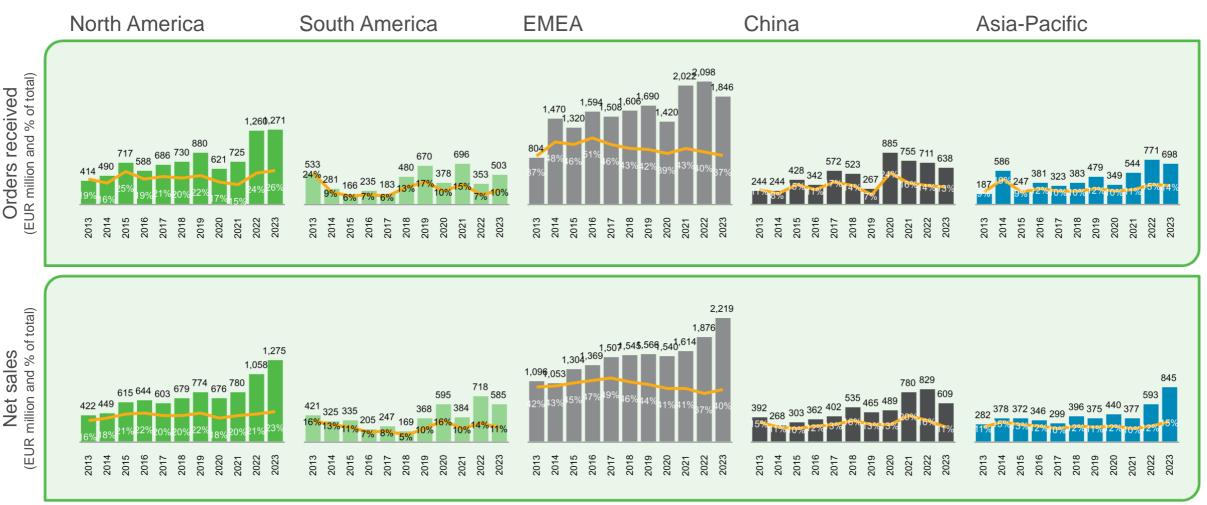


Paper business line in 2023





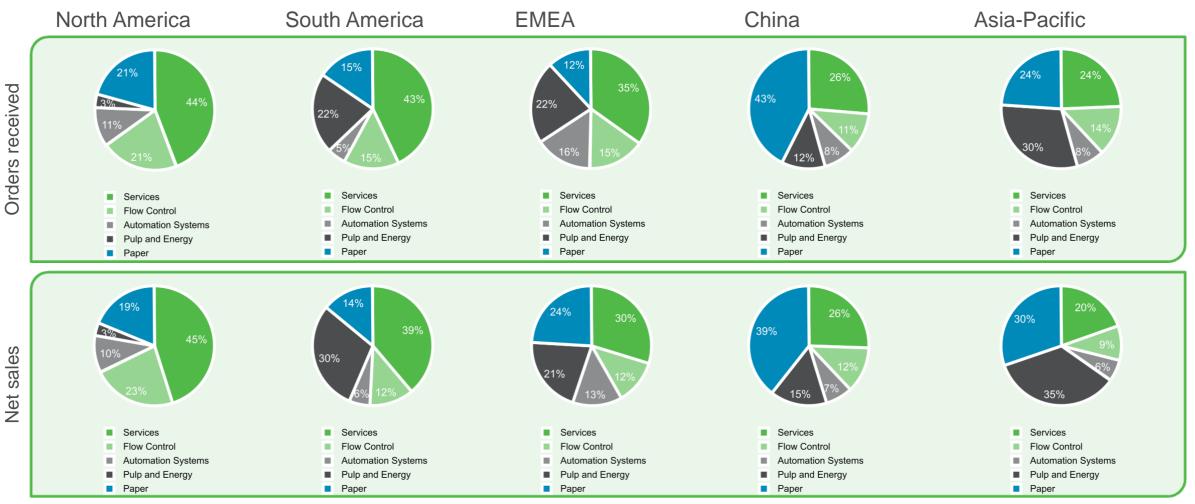
Areas: Orders received and net sales development



2013 figures on a carve-out basis.



Areas: Business line split in 2023



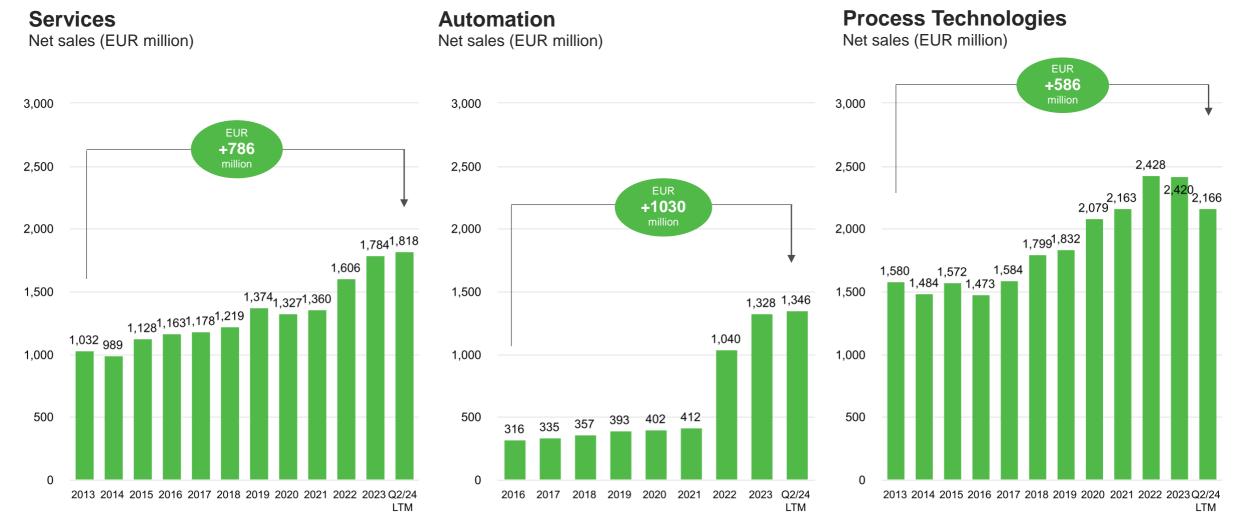
Valmet

Figures have not been restated.

Appendix Growth and profitability improvement



Strong track record of net sales growth in all segments





Unique offering to support a growing market

Unique offering

Competitive advantage from the widest offering in the market



Strong market drivers

Process Technologies

- E-commerce and global trade
- Renewable materials replacing plastic packaging
- Conversions from paper to board
- Energy transition and CO₂ neutral energy production
- Energy supply security
- Tightening air emissions legislation and stricter directives

Services

- Large and aging global installed base
- Customers' CO₂ reduction targets
- Energy and resource efficiency
- Productivity and end-product quality
- Digitalization, remote services and industrial internet

Automation

- Automation and digitalization are global megatrends
- Aging machines and installed automation systems
- Demand for raw material savings, process efficiencies and sustainability
- Customers' demands on safety, reliability and emissions



Building Valmet on positive megatrends and strategy of renewal and continuous development

Demand for bio-based products and energy continues to grow	New growth opportunities	Steadily growing stable business	Strategy
 The large pulp and paper market is growing and supported by favorable megatrends and sustainability Energy transition creates a growing market for Valmet's energy offering Valmet has strong market positions and opportunities to increase market share 	 Future growth possibilities from new sustainable innovations Growth opportunities in energy and process industries in Automation 	 EUR 3.1 billion stable business with high margin Stable business has high margins and resilience to market cycles Large and aging installed base generates a significant market 	 Strong track record of successful acquisitions and possibility to continue to invest in selected acquisitions Strategy based on building the future systematically with renewal and continuous improvement



Concrete actions to reach Comparable EBITA target of 12–14% through must-wins

Customer

- Grow stable business over two times the market growth
- Maintain and improve market share in Process Technologies
- Improve price and sales management

Technology

- Leverage strong R&D for new product innovations
- Continue to bring advanced technology to the market
- Improve product cost competitiveness

Processes

- Ensure good project operations to reach a positive margin deviation in projects
- Improve supply chain operations to harvest cost savings
- Manage quality throughout the supply chain to minimize quality costs

People

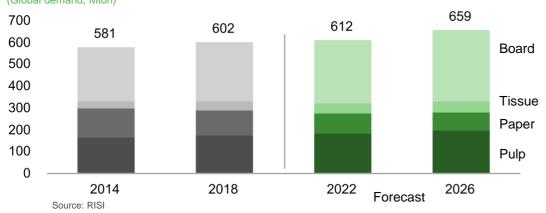
- Increase procurement, production and engineering capabilities in costcompetitive countries
- Utilize global training portfolio to strengthen Must-Win execution

Targeting to increase Comparable EBITA margin in all three segments



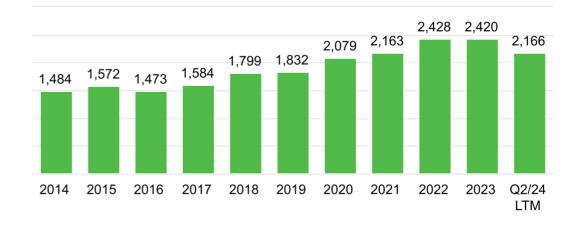
Process Technologies segment benefiting from the growing demand for bio-based products and energy

- New pulp and paper capacity is needed as demand for biobased products continues to grow
- Energy transition creates a growing market for Valmet's energy offering
- Large old and inefficient installed base generates a significant replacement market for Valmet
- Strong business model with large prepayments and low capacity costs
- Comparable EBITA margin 4.0% (Q2/2024 LTM)




Demand for pulp and paper continues to grow (Global demand, Mton)

Net sales (EUR million)



Valmet's operational efficiency has increased





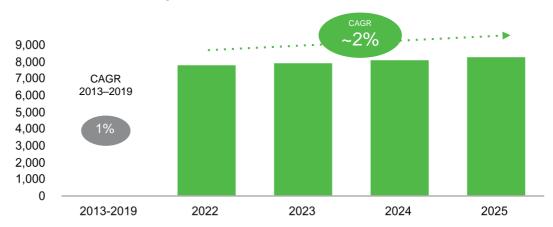
71 September 2024 © Valmet | Roadshow presentation

LTM = Last twelve months

Services segment's demand driven by large and growing global installed base

- Valmet's Services is a growing and recurring business
- Demand driven by large and growing global installed base
- Roughly EUR 8 billion addressable market estimated to grow 2% annually
- Target to continue to grow over two times the market growth
- Competitive advantage from the widest offering in the market
- Strong presence in all market areas covering all key customer corporations
- Solid track record for growth
- Comparable EBITA margin 17.0% (Q2/2024 LTM)






Service market development and estimate (EUR million)



Automation segment with high growth and profitability


- Valmet's Automation is a growing and recurring business
- Large addressable target market estimated to grow ~3% annually
- Target to continue to grow over two times the market growth
- Sustainability, digitalization and targets for operational efficiency drive the market for Automation Systems
- Flow control market for critical valves and valve automation has barriers of entry enabling solid profitability for leading players
- Opportunities to grow outside the core pulp and paper industry organically and through M&A
- Comparable EBITA margin 18.3% (Q2/2024 LTM)

Orders received (EUR million)







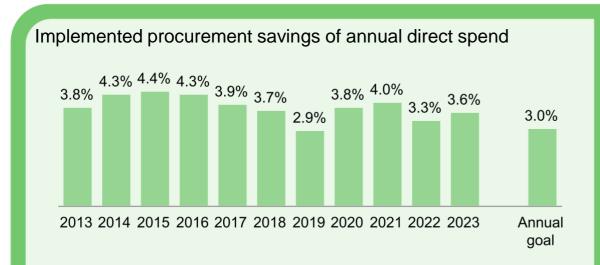


Source: ARC 2021-2026 material

Source: Frost & Sullivan



Procurement and quality cost development



Targeting >3% of procurement savings annually

- Increasing local and cost-competitive country purchases
- Increasing design-to-cost (DTC) to create new sources for savings
- More supplier involvement through supplier relationship management
- Continuing sustainable supply chain implementation



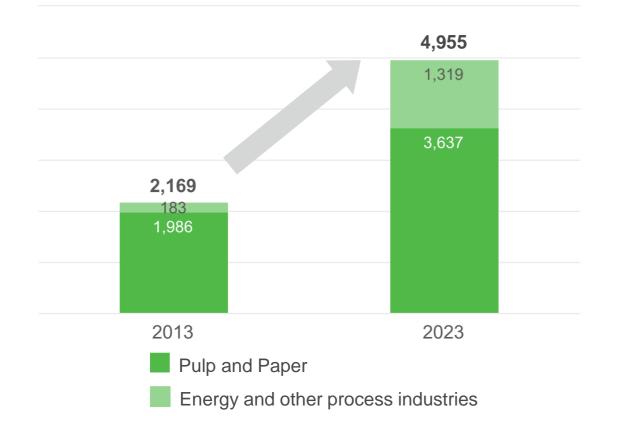
Long-term quality costs goal <1.5% of net sales

- Adding focus on global processes and Global Management System
- Focused quality development projects related to supplier quality, quality assurance and quality control, continuous improvement, audit and risk management



Valmet's development to a more stable company with more diversified industry exposure

Orders received (EUR million)



- Valmet's orders received from energy and other process industries amounted to over EUR 1.3 billion in 2023
- Since 2013 Valmet's orders received have grown organically and through acquisitions both in pulp and paper, and in energy and other process industries
- Valmet acquired Automation Systems in 2015 and the merger with Neles (Flow Control) was finalized in 2022
- EUR 744 million of the orders received in Energy and other process industries were from Automation segment in 2023



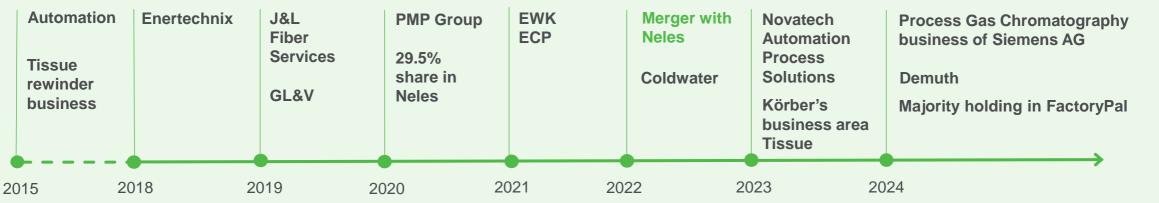
Opportunities to strengthen Services, Automation and Process Technologies segments through acquisitions

Strong track record of successful acquisitions

- 14 acquisitions made since becoming an independent company in 2014
- Total investment in acquisitions and in the merger with Neles about EUR 2.5 billion

Acquisition strategy

- Opportunities to strengthen Services, Automation and Process Technologies segments
- Selective acquisitions with a clear industrial logic and synergies
- Targeting to support Valmet in reaching financial targets
- Approximately 50 cases evaluated annually



Track record of successful acquisitions



Acquisitions in 2023 and 2024

NovaTech Automation's Process Solutions business

- The acquisition strengthens Valmet's Automation segment with a reliable batch distributed control system (DCS)
- Net sales amounted to approximately USD 18 million in 2022 and the business operates in the United States and the Benelux countries
- Completed on January 3, 2023

Tissue Converting business from Körber

- Tissue Converting strengthens Valmet's Process Technologies and Services segments
- In 2023, net sales of the business amounted to EUR 296 million, of which EUR 76 million was booked to Valmet
- The business employs around 1,170 employees in Italy, Brazil, the U.S., China and Japan
- Completed on November 2, 2023

Process Gas Chromatography business of Siemens

- Process Gas Chromatography business strengthens Valmet's Automation segment and process automation offering
- In 2022, net sales of the business amounted to approximately EUR 120 million and pro-forma adjusted EBITDA margin was approximately 10%
- The business employs around 300 people, and its main locations are in the USA, Germany, and Singapore
- Completed on April 2, 2024

Demuth

- Demuth strengthens Valmet's wood handling technology offering and services presence in South America
- Net sales of Demuth have been around EUR 20–30 million annually and the company employs around 300–400 people
- Completed on August 1, 2024

Merger of Valmet and Neles created a leading company with a unique offering for process industries globally

- Merger of Valmet and Neles was registered and the combination of Valmet's and Neles' business
 operations completed on April 1, 2022
- Valmet acquired 29.5% of Neles shares in 2020 for EUR 456 million, average price per share was EUR 10.27
- Merger consideration to Neles' shareholders was approximately 34.7 million Valmet shares, amounting to EUR 978 million
- The total cost of Neles' shares acquired by Valmet amounted to EUR 1,434 million
- Valmet's share price at the end of March 31, 2022, was EUR 28.21
- Valmet's number of shares increased to approximately 184.5 million
- Neles' extra distribution before the merger to Neles shareholders was EUR 2.00 per share
- Starting from Q2/2022, Neles is part of Valmet's Automation segment and forms the fifth business line to Valmet, called Flow Control



Acquisition of Körber's Business Area Tissue

Acquisition in brief

- On July 7, 2023, Valmet entered into an agreement to acquire K
 örber Group's Business Area Tissue. The transaction was
 closed on November 2, 2023
- The enterprise value is approximately EUR 380 million¹
- The acquired business will operate integrated in Valmet's Paper business line as business unit Tissue Converting
- In Valmet's reporting, the process technology part of the business will be consolidated to Paper business line and the services
 part to the Services business line

Körber Group's Business Area Tissue in brief

- Process technologies as well as related services and automation for converting the jumbo reels of tissue paper into final tissue
 products for consumers and the Away from Home segment
- The broadest offering in the tissue converting industry
- In 2022, net sales amounted to EUR ~305 million and adj. EBITDA margin ~12%
- A strong and growing services business, which accounted for 36% of total net sales in 2022
- HQ in Italy and ~1,170 employees in Italy, Brazil, China, Japan and the U.S.

Strategic rationale of the acquisition

- · Creating the markets' widest technology, automation and services offering for the growing tissue industry
- Strengthen both Process Technologies and Services segments
- The combination of Valmet's legacy tissue offering and the acquired tissue converting is complementary and good strategic fit
- The combination forms a strong basis to create new business opportunities and serve our customers even better
- Valmet estimates that the acquisition will bring sales, service and cost synergies worth of EUR 8 million by the end of 2026





Acquisition of the Process Gas Chromatography business of Siemens

Acquisition in brief

- Valmet entered into an agreement on July 14, 2023, to acquire the Process Gas Chromatography business of Siemens AG
- The enterprise value is EUR 102.5 million¹
- The acquisition was completed on April 2, 2024
- The acquired business is integrated into Valmet's Automation Systems business line as a business unit called Analyzer Products and Integration

Siemens Process Gas Chromatography business in brief

- Gas Chromatographs are used to measure the chemical composition in gases and evaporable liquids in all stages of production
- Market leader in process gas chromatography
- The Maxum brand is widely known in process industries and used extensively by world's leading industrial customers
- In 2022, net sales of the acquired business amounted to approximately EUR 120 million and proforma adjusted EBITDA margin was approximately 10%

Strategic rationale of the acquisition

- The acquired offering complements Valmet's existing automation offering, industry reach and expertise
- The acquisition strengthens Valmet's Automation segment and process automation offering
- The acquisition strengthens Automation Systems business footprint in North America, Asia-Pacific, and Europe





1) On a cash and debt free basis subject to ordinary post-closing adjustments

Appendix Shareholders and share price development



Largest shareholders on August 31, 2024

Based on indicative data collected by Modular Finance

#	Shareholder name	Number of shares	
1	Oras Invest Oy	19,200,000	10.40%
2	Solidium Oy	18,640,665	10.10%
3	Swedbank Robur Fonder	10,354,016	5.61%
4	Varma Mutual Pension Insurance Company	8,186,744	4.44%
5	Ilmarinen Mutual Pension Insurance Company	7,100,818	3.85%
6	Vanguard	6,496,689	3.52%
7	BlackRock	3,636,302	1.97%
8	Capital Group	3,518,554	1.91%
9	Dimensional Fund Advisors	3,481,730	1.89%
10	Elo Mutual Pension Insurance Company	2,670,000	1.45%
	Тор 10	83,285,518	45.13%
	Other shareholders	101,244,087	54.87%
	Total	184,529,605	100.0%

Five latest flagging notifications

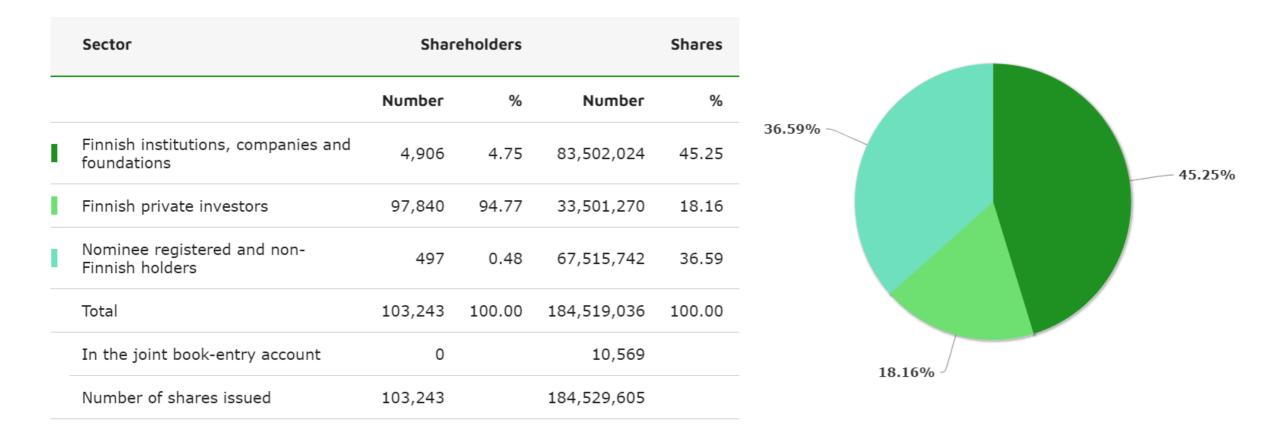
Date of transaction	Shareholder	Number of shares	% of shares and votes
August 9, 2024	The Goldman Sachs Group, Inc.	9,129,906	4.95%
August 7, 2024	The Goldman Sachs Group, Inc.	9,255,256	5.02%
Mar 8, 2024	Swedbank Robur Fonder AB	9,393,316	5.09%
Jan 26, 2024	Oras Invest Oy	18,850,000	10.22%
Jan 5, 2024	The Goldman Sachs Group, Inc.	4,898,323	2.65%





Shareholder structure on August 31, 2024

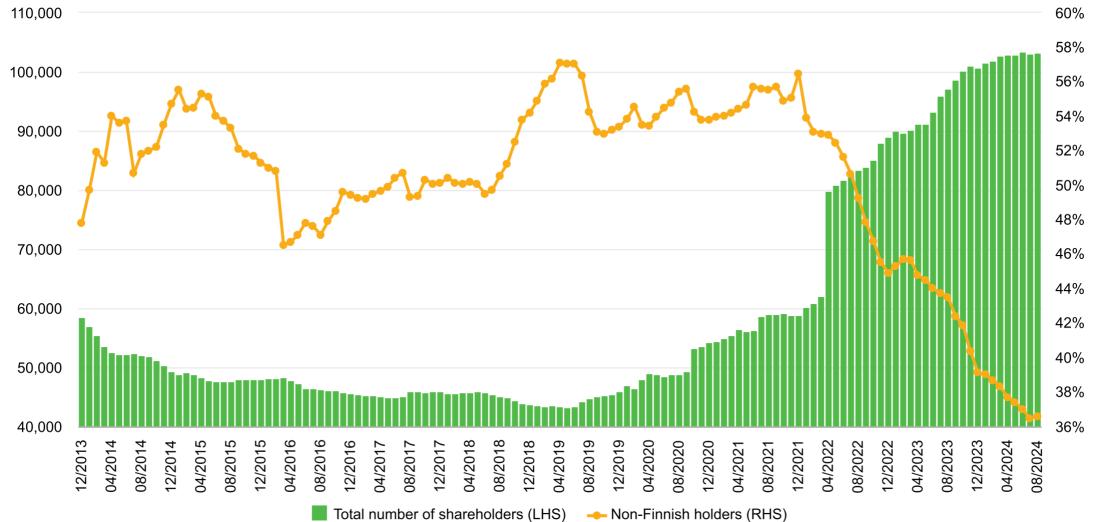
Based on Euroclear data. The classification of sectors determined by Statistics Finland.





Share of non-Finnish holders and number of shareholders

At the end of August 2024, Valmet had 103,243 shareholders and 37% of the shares were held by investors outside Finland





Valmet share price development



Valmet	OMX Helsinki
26.11	10,098
25.90	10,248
27.82	10,445
22.82	9,316
4,722	
	26.11 25.90 27.82 22.82

	Volume 2024	% of outstanding
Total	76,135,368	41.3 %
Median	384,775	0.2 %
Average	450,505	0.2 %
Average, EUR	11,393,046	
Мах	2,775,697	1.5 %
Min	99,162	0.1 %
No. of shares outstanding	184,168,205	100.0 %

Source: FactSet, Nasdaq







Services: Strong market position with market's widest offering

<image/> <section-header></section-header>			Rolls and workshop	Board, Paper and Tissue Solutions	<image/> <section-header></section-header>	
Offering	Spare partsConsumables	Paper machine clothingFilter fabrics	RollsRoll coversRoll maintenanceWorkshop services	 Improvement projects Field services Lifecycle agreements Outsourcing 	 Improvement projects Field services Lifecycle agreements Outsourcing 	
Competitive advantages	 High-quality spare parts, upgraded parts and retrofits Process consumables with process knowledge 	 Application expertise with high-quality clothing Various filtration applications and reliable deliveries High market share in projects 	 Wide geographical workshop coverage New competitive products 	 Large and growing Valmet installed base Process and project execution knowhow Strong Field services network Strong references 	 Large and growing Valmet installed base Process and project execution knowhow Strong Field services network Strong references 	



Services: Unified way to serve aims at excellent customer experience



We aim to understand customer strategy and needs

- Understanding customer strategy and need through Corporate account management and Mill Teams
- Mill team: Mill Sales Manager and product experts appointed for the mill
- Mill Team having annual targets to grow Valmet's market share at the customer
- One point of contact to customers



Sales actions planned based on customer needs

- Aligning customer targets with Valmet's sales and service actions through annual sales planning
- Over 10,000 actions each year



Continuous collaboration through lifecycle approach

- Right combination of services for every stage in the lifecycle
- Delivery by products, agreements, projects

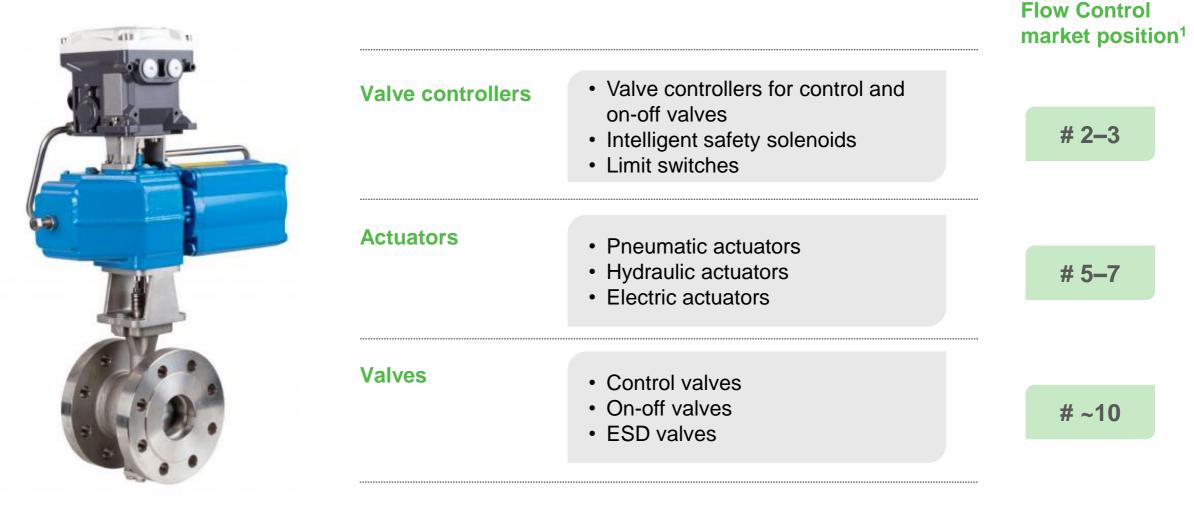


High customer satisfaction

- Customer satisfaction measured with Net Promoter Score (NPS)
- NPS target 70%
- Detractor comments
 leading to fast corrective
 actions



Flow Control: High-quality product portfolio for valve and valve automation needs





Automation Systems: High technology and competitive offering



Distributed Control Systems (DCS)

- Highly integrated, renewing Valmet DNA Automation System for process control, monitoring and applications for different industries
- Automation services and Industrial internet solutions
- Integrated, industrial internet ready automation platform with wide application offering for focus industries
- User experience focused web-based user interface with secure access
- Future-proof technology lifetime compatibility



Quality Management Systems (QMS)

Quality management applications to optimize

Automation services and Industrial internet

· Valmet IQ Quality control system for pulp and



Analyzers and Measurements

- For measuring and optimizing different variables in industrial processes
- Automation services and Industrial internet solutions

- World's widest offering in quality management for board and paper
- Integrated to automation platform

resource usage and quality

paper

solutions

Quality optimization across the value chain all • the way from fibers to finished product (e.g., carton board boxes)

- World's widest and most trusted offering for pulp and paper
- Measurements to adjacent markets like wastewater
- Unique combination of advanced process controls and optimization: a solid base of data for mill-wide optimization



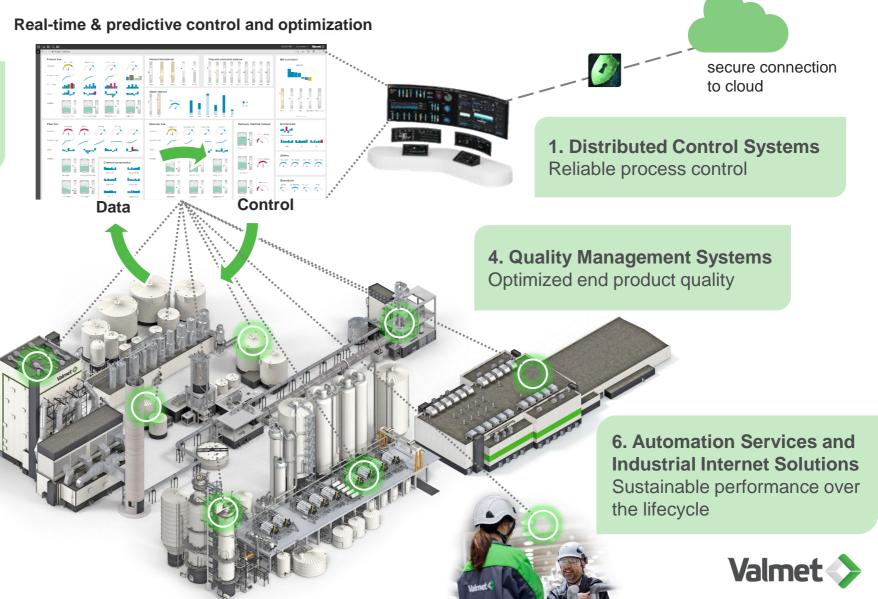
Offering

Automation Systems: Customers investing in improving their operations

5. Optimization Applications Optimized production of the entire mill, plant or fleet

3. Analyzers & Measurements, Valves Process data for control and optimization

2. Intelligent Process Equipment Diagnostics data for control and optimization

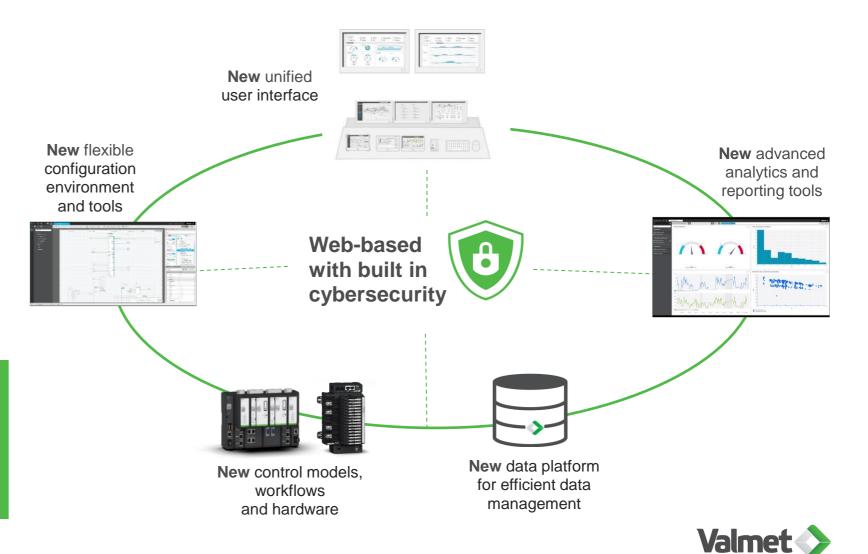


Valmet DNAe – the future-proof Distributed Control System (DCS)

- On April 9, 2024, Valmet launched its new DCS system, Valmet DNAe
- Represents a major milestone in process automation and increases the competitiveness of Valmet's DCS offering
- Fully web-based platform with industry-leading user experience and cybersecurity
- Helps customers improve efficiency, productivity, sustainability and safety of their operations
- Provides a solid platform for moving towards more digitalized, autonomous operations
- In 2023, orders received of Valmet's DCS amounted to roughly EUR 314 million

Major step in Valmet's strategy for growing automation business further to a wide base of process industries globally

Supports Valmet's financial target of growing over two times the market growth in the Automation segment



Leading pulp and energy technology offering





Complete mills and lines Complete chemical pulp mills from wood handling to bales Mechanical pulping lines (BCTMP, CTMP) Plant-wide project execution

Plant-wide project execution and management

Offering

- Mill-wide offering with automation and services
- Optimized production, energy efficiency and environmental performance
- Local presence through Area
 organization

Single islands and products

- Chemical pulp mill islands
- Defibrators for fiberboard
 production
- Prehydrolysis BioTrac systems
- LignoBoost plants
- Textile recycling technology
- Leading technology e.g. G3 Cooking with strong market success
- Leading mechanical pulping (CTMP) solutions
- Strong position in new products
- Excellent energy and environmental performance

Boilers and power plants

- Fluidized bed boilers using biomass, waste and residues
- Biomass gasifiers
- Modular power plants
- Emission control systems (SOx, NOx and dust removal)
- Strong expertise in biomassbased power and heat
- Excellent fuel flexibility with fluidized bed technology
- Large reference base
- Local presence through Area
 organization and partners


Energy

Rebuilds and conversions

- Boiler fuel conversions from fossil to biomass
- Boiler production capacity upgrades
- Emission reduction projects
- Technical knowledge of the process including fuel handling, combustion and emission control
- Various complementing technologies
- Large reference base

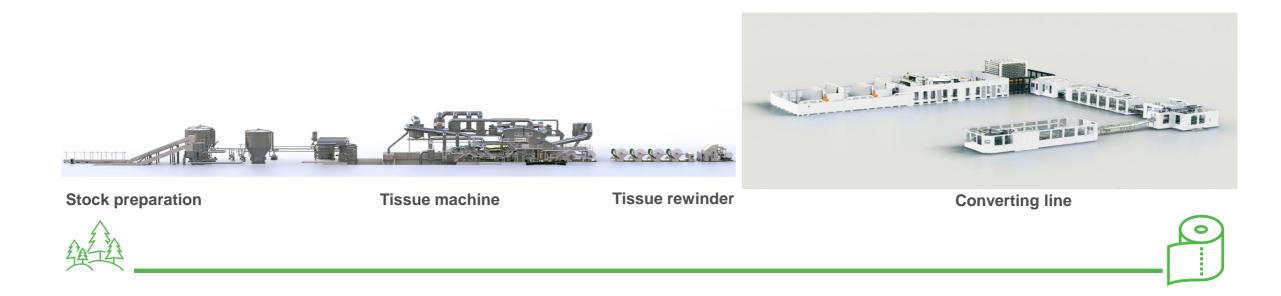


Unmatched scope in Board, Paper and Tissue





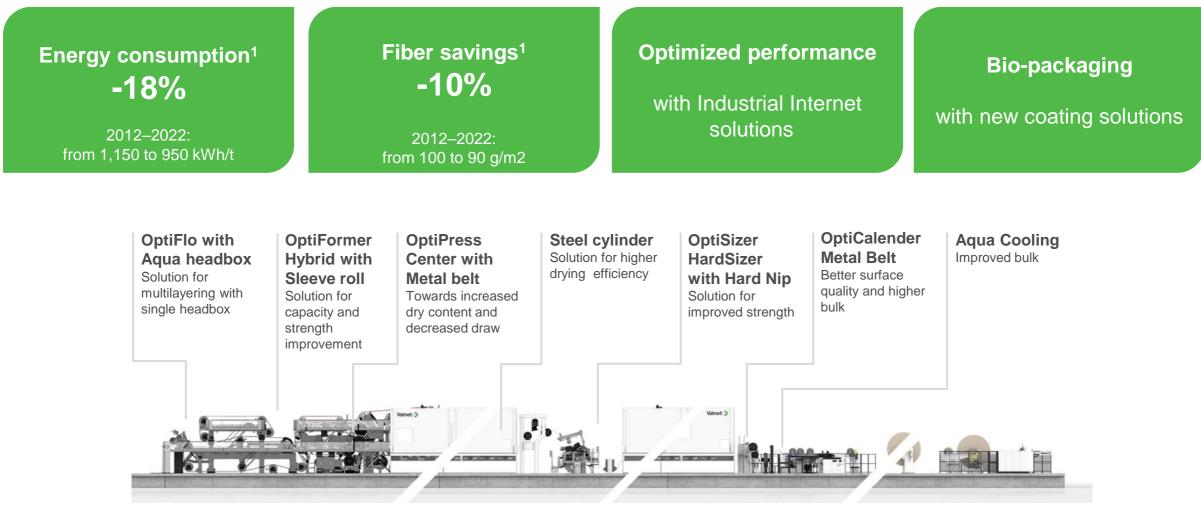
Valmet Tissue Converting: Creating the market's widest offering for tissue industry Technologies, services and automation for the entire tissue value chain – from fiber to a finished end product



- With Tissue Converting, Valmet now has the market's widest portfolio of process technologies, services and automation solutions for the entire tissue value chain
- The leading tissue making and converting technologies combined with Valmet Industrial Internet will enable significant productivity as well as end-product quality improvements for tissue customers



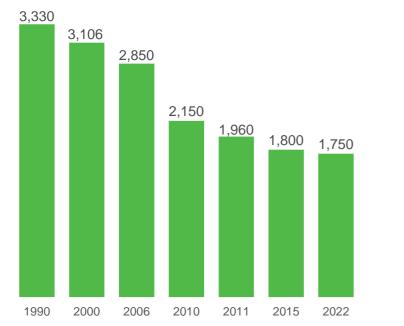
Driving rebuilds towards resource-efficient board production





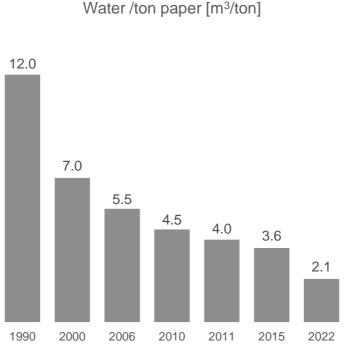
Driving development of resource-efficient tissue production

47% less energy¹



Energy /ton paper [kWh/ton]

80% less water¹



Less fiber consumption²





Appendix Management and remuneration



Board of Directors

- Chair of the Board of AkerArctic Technology

- Board member in SSAB AB and Finnlines



Other positions of trust:

Inc. and Corvus Energy

Share ownership: 11,906

· Independent of company: Yes

Independent of owners: Yes

Mikael Mäkinen (b. 1956) Chair of the Board Finnish citizen



Jaakko Eskola (b. 1958) Vice Chair of the Board Finnish citizen



- · Other positions of trust:
- Chair of the Board of Enersense International Oyj, Cargotec Oyj, Varma Mutual Pension Insurance Company, Technology Industries of Finland, Oy HIFK-Hockey Ab
- Share ownership: 4,870
- Independent of company: Yes
- Independent of owners: Yes



Ovi

Per Lindberg (b. 1959) Board member Swedish citizen

- M.Sc. (Eng.), PhD (Industrial Management)
- Senior Advisor at Peymar Holding AB
- Other positions of trust:
- Chair of the BoD of Permascand AB and Nordic Brass Gusum AB
- Board member in Boliden AB, Vattenfall AB and ReOcean AB
- Share ownership: 3,591
- · Independent of company: Yes
- Independent of owners: Yes



Annareetta Lumme-Timonen (b. 1967) Board member Finnish citizen

- M.Sc. (Tech.), D.Sc. (Tech.)
- Investment Director at Solidium Oy
- Other positions of trust:
- Board member of Anora Group Plc
- Share ownership: 1,582
- Independent of company: Yes
- Independent of owners: No



Anu Hämäläinen

(b. 1965) Board member Finnish citizen

Monika Maurer

Board member

German citizen

(b. 1956)

- M.Sc. (Econ.)
- CFO at Kesko Corporation
- Other positions of trust:
- Board member of Finnish Fund for Industrial Cooperation Ltd. (FINNFUND) and Vähittäiskaupan Tilipalvelu VTP Oy
- Share ownership: 4,196
- Independent of company: Yes
- Independent of owners: Yes





Pekka Kemppainen (b. 1954)

Board member Finnish citizen

- · Lic.Sc. (Tech.)
- Other positions of trust:Board member in Bittium Oyj and
- Junttan Oy • Share ownership: 6,535
- Independent of company: Yes
- · Independent of owners: Yes



Annika Paasikivi (b. 1975) Board member Finnish citizen

- B.A., M.Sc. (Global Politics)
- President & CEO of Oras Invest Oy
- Other positions of trust:
- Vice Chair of the Board of Kemira Oyj, Board member of Georg Fischer Ltd and Varova Oy
- Share ownership: 1,449
- Independent of company: Yes
- · Independent of owners: No



99 September 2024 © Valmet | Roadshow presentation

Independent of company: Yes

Independent of owners: Yes

· Diploma in Physics and Chemistry

CEO of Radio Frequency Systems

- Vice Chair of the Board of Nokia Shanghai

Bell. Co. Ltd and Board member of Atos SE


Diploma in Pedagogy

Other positions of trust:

Share ownership: 6.535

member ish citizen

Executive Team





Thomas Hinnerskov President and CEO Share ownership: 0





Aki Niemi Business Line President. Services Share ownership: 44,783

Area President,

North America

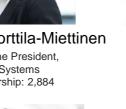
Share ownership: 45,040



Katri Hokkanen CFO Share ownership: 9,295



Emilia Torttila-Miettinen Business Line President, Automation Systems Share ownership: 2,884





Celso Tacla Area President. South America Share ownership: 78,512

Share ownership: 37,300

Simo Sääskilahti

Business Line President.

Share ownership: 6,855

Flow Control

Tero Kokko Area President, EMEA Share ownership: 4,104



Anu Salonsaari-Posti SVP, Marketing, Communications, SVP, Operational Development Sustainability and Corporate Relations Share ownership: 1,087



Sami Riekkola Business Line President. Pulp and Energy Share ownership: 23,187



Xiangdong Zhu Area President, China Share ownership: 38,079



Anu Pires SVP. Human Resources Share ownership: n.a.



Petri Rasinmäki Business Line President, Paper Share ownership: 2,929



Petri Paukkunen Area President. Asia Pacific Share ownership: 15,986





Business areas

100



September 2024

Remuneration of the President and CEO

- The remuneration of the President and CEO is comprised of
 - fixed base salary (monthly base salary and customary fringe benefits¹)
 - short-term and long-term incentives, and
 - pension benefits and customary insurances
- In 2023, the President and CEO's monthly fixed compensation was EUR 63,293 and the fixed annual salary EUR 797,490 (incl. taxable benefits¹)
- The maximum relative proportion of the variable pay elements is 2–3 times the fixed salary
 - The maximum short-term incentive cannot exceed 100–150% of fixed salary, and the maximum long-term incentive cannot exceed 150–200% of fixed salary at grant.
- The President and CEO is recommended to own and hold Company shares equaling to the CEO's gross annual base salary (100 percent ownership recommendation)
 - Current ownership ca. EUR 5.0 million (calculated with EUR 25.00 share price)
- The additional pension plan is 20% of the annual base salary
- Severance pay (if the Company terminates the agreement) equals a six month notice period plus severance pay corresponding to the last total monthly salary multiplied by 18

1) Such as a car and a mobile phone in accordance with local legislation and market practice.



Remuneration of the Executive Team

• The remuneration of the Executive Team members comprises

- fixed base salary (incl. monthly salary and taxable benefits¹)
- short-term and long-term incentives, and
- a supplementary pension plan
- Additional pension benefit in the form of a defined contribution pension plan equaling 15–20% of base salary depending on role
- Notice period is six months for both parties. If the company terminates the agreement, there is an
 additional severance pay equaling six times the last total monthly salary

1) Such as a company car and a phone allowance, according to the local legislation and market practice.



Current Performance Share Plans and Deferred Share Plans

	LTI plan 2022–2024		LTI plan 2023–2025		LTI plan 2024–2026	
Plan name	PSP and DSP	PSP	PSP and DSP	PSP	DSP	PSP
Performance period	2022 (1 year)	2022–2024 (3 years)	2023 (1 year)	2023–2025 (3 years)	2024	2024, 2024–2026
Incentive based on	 Comparable EBITA margin (50%) Orders received growth in the stable business (50%) 	ESG Index, targets linked to implementing Valmet's Climate Program and Sustainability Agenda	 Comparable EBITA margin (50%) Orders received growth in the stable business (50%) 	Development of a valuation multiple of Valmet's share in comparison to peer group	Comparable EBITA as a percentage of net sales, and orders received growth of the stable business	 Development of a valuation multiple of Valmet's share in comparison to peer group Comparable EBITA as a percentage of net sales, and orders received growth of the stable business
Reward payment	In spring 2023	In spring 2025	In spring 2024	In spring 2026	In spring 2025	In spring 2027
Restriction period	Until spring 2025		Until spring 2026		Until spring 2027	
Participants in PSP	14	11	15	13		14
Participants in DSP	121		128		192	
Total gross number of shares earned	Approximately 180,000	Approximately 29,000	Approximately 154,000 shares	Approximately 47,000 shares	As at June 30, 2024, a total of approximately 362,000 shares were allotted to participants.	As at June 30, 2024, a total of approximately 235,000 shares were allotted to participants.



